

October 18, 2024

The Listing Department BSE Limited Phiroze Jeejeebhoy Towers Dalal Street, Fort, Mumbai 400 001 BSE Scrip Code Equity: 505537

The Listing Department National Stock Exchange of India Limited Exchange Plaza, Bandra Kurla Complex, Bandra (East), Mumbai – 400 051 **NSE Symbol: ZEEL EQ**

Dear Madam/Sirs,

Sub: Outcome of the Board Meeting held on October 18, 2024

In compliance with the provisions of the Securities and Exchange Board of India (Listing Obligations and Disclosure Requirements) Regulations, 2015 ('LODR Regulations'), we would like to inform that the Board of Directors of the Company in its meeting held today, *inter-alia*, has approved:

the Unaudited Financial Results of the Company and Limited Review Reports, both Standalone and Consolidated, for the quarter and half year ended September 30, 2024 ('Financial Results').

A copy of the Financial Results along with Earnings Release and Limited Review Reports issued by the Auditors of the Company are attached as **Annexure – A**;

re-appointment of Mr. Punit Goenka (DIN 00031263) as the Managing Director & Chief Executive Officer of the Company for a period of 5 (five) years with effect from January 1, 2025 to December 31, 2029 based on the recommendation of the Nomination & Remuneration Committee and subject to the approval of the shareholders of the Company.

The details required under Regulation 30 of LODR Regulations read with SEBI Circular SEBI/HO/CFD/CFD-PoD-1/P/CIR/2023/123 dated July 13, 2023, are attached as **Annexure – B**;

- convening of the 42nd AGM of the Company on Thursday, November 28, 2024 at 4:00 p.m. IST through video conference and/or other audio-visual means in accordance with the relevant circulars issued by Ministry of Corporate Affairs and Securities and Exchange Board of India;
- the Record Date for determining the entitlement of members for the final dividend for the financial year ended March 31, 2024 is Friday, November 8, 2024. The dividend, if approved by the shareholders will be paid on or after Friday, November 29, 2024.

Notice of Record date in the prescribed format is attached as Annexure – C.

Zee Entertainment Enterprises Limited



The Board Meeting commenced at 11:30 a.m. and concluded at 2.45 p.m.

Kindly take the above on record.

Thanking You,

Yours faithfully, For **Zee Entertainment Enterprises Limited**

Ashish Agarwal Company Secretary FCS6669

Encl: As above

Zee Entertainment Enterprises Limited

Chartered Accountants

Walker Chandiok & Co LLP L 41, Connaught Circus, Outer Circle, New Delhi – 110 001 India T +91 11 45002219 F +91 11 42787071

Independent Auditor's Review Report on Standalone Unaudited Quarterly Financial Results and Year to Date Financial Results of the Company pursuant to the Regulation 33 of the SEBI (Listing Obligations and Disclosure Requirements) Regulations, 2015 (as amended)

To the Board of Directors of Zee Entertainment Enterprises Limited

- We have reviewed the accompanying Statement of standalone unaudited financial results ('the Statement') of Zee Entertainment Enterprises Limited ('the Company') for the quarter ended 30 September 2024 and the year to date results for the period 1 April 2024 to 30 September 2024, being submitted by the Company pursuant to the requirements of Regulation 33 of the SEBI (Listing Obligations and Disclosure Requirements) Regulations, 2015 (as amended) ('Listing Regulations').
- 2. The Statement, which is the responsibility of the Company's management and approved by the Company's Board of Directors, has been prepared in accordance with the recognition and measurement principles laid down in Indian Accounting Standard 34, Interim Financial Reporting ('Ind AS 34'), prescribed under section 133 of the Companies Act, 2013 ('the Act'), and other accounting principles generally accepted in India and is in compliance with the presentation and disclosure requirements of Regulation 33 of the Listing Regulations. Our responsibility is to express a conclusion on the Statement based on our review.
- 3. We conducted our review of the Statement in accordance with the Standard on Review Engagements (SRE) 2410, Review of Interim Financial Information Performed by the Independent Auditor of the Entity, issued by the Institute of Chartered Accountants of India. A review of interim financial information consists of making inquiries, primarily of persons responsible for financial and accounting matters, and applying analytical and other review procedures. A review is substantially less in scope than an audit conducted in accordance with the Standards on Auditing specified under section 143(10) of the Act, and consequently, does not enable us to obtain assurance that we would become aware of all significant matters that might be identified in an audit. Accordingly, we do not express an audit opinion.
- 4. Based on our review conducted as above, nothing has come to our attention that causes us to believe that the accompanying Statement, prepared in accordance with the recognition and measurement principles laid down in Ind AS 34, prescribed under section 133 of the Act, and other accounting principles generally accepted in India, has not disclosed the information required to be disclosed in accordance with the requirements of Regulation 33 of the SEBI (Listing Obligations and Disclosure Requirements) Regulations, 2015 (as amended), including the manner in which it is to be disclosed, or that it contains any material misstatement.

Offices in Bengaluru, Chandigarh, Chennai, Gurugram, Hyderabad, Kochi, Kolkata, Mumbai, New Delhi, Noida

Walker Chandiok & Co LLP is registered

2 ANDION

ED ACC

h limited liability with identification nber AAC-2035 and its registered office 11 Connaught Circus, New Delhi,

- 5. We draw attention to:
 - a) Note 8 to the accompanying Statement, relating to the uncertainties on account of the ultimate outcome of the ongoing investigation being conducted by the Securities and Exchange Board of India ('SEBI') and inspection being conducted by the Ministry of Corporate Affairs under Section 206(5) of the Act, with respect to certain transactions with the vendors of the Company and one of the subsidiary companies. In this respect, the Board of Directors had constituted Independent Investigation Committee ('IIC') as described in the said note, which has concluded the investigation and the report was placed before the Board, noting no material irregularities and that the transactions (under investigation) were in the normal course of business. The Board and the management based on review of records of the Company and its subsidiary, has determined that the transactions (including refunds) were against consideration for valid goods and services received from such vendors, and therefore no adjustments are required to the accompanying Statement.
 - b) Note 9 to the accompanying Statement describing the dispute with Star India Private Limited ('Star'), in relation to the Alliance Agreement for broadcasting rights of the International Cricket Council's ('ICC') men's global events for a period of four years in respect of which Star on 16 September 2024 has claimed, damages of USD 940 million, along with costs, expenses and applicable interest until full payment from Zee in the Statement of Case filed before the Arbitral Tribunal. The management, based on a legal opinion and its internal assessment, has determined that the Company is not in default of the Alliance Agreement and believes that the claims made by Star are unfounded and legally not tenable. The Company has strong and valid grounds to defend any claims in respect of above matter.

Our conclusion is not modified in respect of these matters.

For Walker Chandiok & Co LLP **Chartered Accountants** Firm Registration No: 001076N/N500013 ANDIO Ashish Gupta Partner Membership No. 504662 ERED ACCOL

UDIN: 24504662BKGEGA2403

Place: New Delhi Date: 18 October 2024

ZEE ENTERTAINMENT ENTERPRISES LIMITED

ZE

Extraordinary Together

CIN No : L92132MH1982PLC028767

Regd. Off. 18th Floor, A Wing, Marathon Futurex, N.M.Joshi Marg, Lower Parel, Mumbai - 400013

www.zee.com

Standalone statement of assets and liabilities

		(₹ in Millions
Particulars	As at 30-Sep-2024 A	s at 31-Mar-202
	Unaudited	Audited
A) Assets I) Non-current assets		
(a) Property, plant and equipment	4,178	4,61
	4,178	9.01
(b) Capital work-in-progress (c) Investment property	487	49
		1,26
(d) Goodwill	1,261	
(e) Other Intangible assets	765	1,06
(f) Financial Assets		
(i) Investments	8,457	7,90
(ii) Other financial assets	1,107	41
(g) Income-tax assets (net)	3,224	2,97
(h) Deferred tax assets (net)	3,815	3,78
(i) Other non-current assets	35	16
Total non-current assets	23,443	22,76
II) Current assets		
(a) Inventories	61,818	65,84
(b) Financial assets	01,010	05,04
(i) Investments	6,022	
(ii) Trade receivables	15,898	15,81
(ii) Cash and cash equivalents		7,96
	6,402	
(iv) Bank balances other than (iii) above (v) Loans	1,075	8
(vi) Other financial assets	3,622	3,49
(c) Other current assets	8,305	8,59
Total current assets III) Non-current asset classified as held for sale/disposal (Refer	103,142	101,79
note 6)		00
Total Assets (I + II + III) EQUITY AND LIABILITIES	126,585	
A) Equity		
(a) Equity Share capital	961	96
(b) Other equity	103,707	99,10
Total equity	104,668	100,06
B) Liabilities		
I) Non-current liabilities		
(a) Financial Liabilities		
(i) Long term borrowings	1,533	3
(ii) Lease liabilities	1,032	1,48
(b) Provisions	1,398	1,49
Total non-current liabilities	3,963	3,01
II) Current liabilities		
(a) Financial liabilities		
(i) Short term borrowings	19	2
(ii) Lease liabilities	707	64
(iii) Trade payables	,07	
-Total outstanding dues of micro enterprises and		
small enterprises	339	77
-Total outstanding dues of creditors other than		
micro enterprises and small enterprises		
	12,163	14,20
(iv) Other financial liabilities	1,479	2,38
(b) Other current liabilities	2,928	4,15
(c) Provisions	128	10
(d) Income-tax liabilities (net)	191	(-
Total current liabilities	17,954	22,23
Total liabilities (I + II)	21,917	25,3
Total equity and liabilities (A + B)	126,585	125,3
0		





329,

a



Extraordinary Together ZEE ENTERTAINMENT ENTERPRISES LIMITED

CIN No : L92132MH1982PLC028767

Regd. Off. 18th Floor, A Wing, Marathon Futurex, N.M.Joshi Marg, Lower Parel, Mumbai - 400013

www.zee.com

Statement of unaudited standalone financial results for the quarter and half year ended 30 September 2024

							1
	Particulars	30-Sep-24	arter ended 30-Jun-24 Unaudited	30-Sep-23	30-Sep-24		Year ended on 31-Mar-24 Audited
1	Revenue from operations	18,710	20,007	22,994	38,717	41,317	80,750
2	Other income	1,202	153	700	1,355	818	1,123
	Total income [1 + 2]	19,912	20,160	23,694	40,072	42,135	81,873
3	Expenses						
	(a) Operational cost	10,460	11,583	13,741	22,043	24,885	49,055
	(b) Employee benefits expense	1,921	1,967	2,231	3,888	4,456	8,795
	(c) Finance costs	65	51	219	116	450	691
	(d) Depreciation and amortisation expenses	555	553	558	1,108	1,102	2,227
	(e) Fair value gain on financial instruments at fair value through profit and loss	(89)	(53)	(34)	(142)	(135)	(285)
	(f) Advertisement and publicity expenses	2,275	2,624	2,453	4,899	4,871	9,120
	(g) Other expenses	1,008	1,440	1,181	2,448	2,308	4,827
	Total expenses [3(a) to 3(g)]	16,195	18,165	20,349	34,360	37,937	74,430
4	Profit before exceptional item and taxes [1+2-3]	3,717	1,995	3,345	5,712	4,198	7,443
5	Exceptional items (Refer note 3, 6 and 7)	109	(361)	(1,198)	(252)	(2,249)	(3,129)
6	Profit before tax [4+5]	3,826	1,634	2,147	5,460	1,949	4,314
7	Tax expense :						
	(a) Current tax	884	548	1,090	1,432	1,090	1,759
	(c) Deferred tax	(131)	(39)	(495)	(170)	(552)	(460)
	Total tax expense [7(a) + 7(b) + 7(c)]	753	509	595	1,262	538	1,299
8	Profit for the period/year [6 - 7]	3,073	1,125	1,552	4,198	1,411	3,015
9	Other comprehensive income/(loss) Items that will not be reclassified to profit or loss						
	 (a) (a) Re-measurment of defined benefit obligation (b) Income-tax relating to items that will not be reclassified to profit 	(63)	121	15	58	(155)	(87)
	or loss	15	(30)	(3)	(15)	39	22
	Total other comprehensive (loss)/income [9(a) to 9(b)]	(48)	91	12	43	(116)	(65)
10	Total comprehensive income [8 + 9]	3,025	1,216	1,564	4,241	1,295	2,950
11	Paid-up Equity share capital (face value of \gtrless 1/- each)	961	961	961	961	961	961
12	Other equity						99,102
13	Earnings per equity share (not annualised for the quarter and half year) :						
	Basic (₹)	3.20	1.17	1.62	4.37	1.47	3.14
	Diluted (₹)	3.20	1.17	1.62	4.37	1.47	3.14





(₹ in Millions)

se pla



ZEE ENTERTAINMENT ENTERPRISES LIMITED

CIN No : L92132MH1982PLC028767

Regd. Off. 18th Floor, A Wing, Marathon Futurex, N.M.Joshi Marg, Lower Parel, Mumbai - 400013

www.zee.com

Statement of unaudited standalone cash flow for the half year ended 30 September 2024

Particulars U A.Cash flow from operating activities Profit before tax Adjustments for: Depreciation and amortisation expense Allowances for doubtful debts and advances Exceptional items (Refer note 3, 6 and 7) Liabilities and excess provision written back Unrealised loss on exchange adjustments (net) Profit on sale of property, plant and equipment (net) Interest expenses Fair value gain on financial instruments classified as fair value through profit and loss Dividend income* Profit on sale of investments* Interest income Operating profit before working capital changes Adjustments for: Decrease in inventories (Increase) in trade and other receivables (Decrease)/Increase in trade and other payables Cash generated from operating activities (A) Outch taxes paid (net) Purchase of property, plant and equipment/capital work-in-progress Purchase of property, plant and equipment/capital work-in-progress Sale of property, plant and equipment/intangible assets/assets held for sale Proceeds from sale of digital publishing business Investment in fixed deposit Purchase of current investments Sale of non-current investments Sale of non-current investments Sale of non-current investments Sale of non-current investing activities (B) Co	5,460 1,108 198	Unaudited
Profit before tax Adjustments for: Depreciation and amortisation expense Allowances for doubtful debts and advances Exceptional items (Refer note 3, 6 and 7) Liabilities and excess provision written back Unrealised loss on exchange adjustments (net) Profit on sale of property, plant and equipment (net) Interest expenses Fair value gain on financial instruments classified as fair value through profit and loss Dividend income* Profit on sale of investments* Interest income Depretating profit before working capital changes Adjustments for: Decrease in inventories (Increase) in trade and other receivables (Decrease)/Increase in trade and other payables Cash generated from operating activities Purchase of property, plant and equipment/capital work-in-progress Dividend from sale of digital publishing business Investment in fixed deposit Purchase of current investments Sale of pronerty, plant and equipment/capital work-in-progress Investment in fixed deposit Purchase of current investments Funding for subsidiary closure cost Proceeds from sale/redemption of current investments* Dividend received from subsidiary/Others* Interest received Vet cash flow from financing activities Payment of lease liabilities Payment of lease liabilities Payment of interest on lease liabilities Proceeds from long-term borrowings (Refer note 10)	1,108	
Adjustments for: Depreciation and amortisation expense Allowances for doubtful debts and advances Exceptional items (Refer note 3, 6 and 7) Liabilities and excess provision written back Unrealised loss on exchange adjustments (net) Profit on sale of property, plant and equipment (net) Interest expenses Fair value gain on financial instruments classified as fair value through profit and loss Dividend income* Profit on sale of investments* Interest income Decrease in inventories (Increase) in trade and other receivables (Decrease)/Increase in trade and other payables Cash generated from operating activities (A) S. Cash flow from investing activities Purchase of property, plant and equipment/capital work-in-progress Purchase of integritation and equipment/capital work-in-progress Purchase of digital publishing business Investment in fixed deposit Purchase of current investments Sale of on-current investments Sale of non-current investments Sale of non-current investments Funding for subsidiary closure cost Proceeds from sale/redemption of current investments* Dividend received from subsidiary/Others* Interest received Vet cash flow (used in) from investing activities (B) C. Cash flow from financing activities Payment of lease liabilities Payment of lease liabilities Payment of lease liabilities Payment of interest on lease liabilities Proceeds from long-term borrowings (Refer note 10)	1,108	
Depreciation and amortisation expense Allowances for doubtful debts and advances Exceptional items (Refer note 3, 6 and 7) Liabilities and excess provision written back Unrealised loss on exchange adjustments (net) Profit on sale of property, plant and equipment (net) Interest expenses Fair value gain on financial instruments classified as fair value through profit and loss Dividend income [*] Profit on sale of investments [*] Interest income Deprating profit before working capital changes Adjustments for: Decrease in inventories (Increase) in trade and other receivables (Decrease)/Increase in trade and other payables Cash generated from operations Direct taxes paid (net) Vet cash flow generated from operating activities (A) 3. Cash flow from investing activities Purchase of property, plant and equipment/capital work-in-progress Purchase of property, plant and equipment/capital work-in-progress Purchase of property, plant and equipment/intangible assets/assets held for sale Proceeds from sale of digital publishing business Investment in fixed deposit Purchase of current investments Sale of non-current investments Sale of non-current investments Funding for subsidiary closure cost Proceeds from sale/redemption of current investments [*] Dividend received from subsidiary/Others [*] Interest received Net cash flow (used in) from investing activities (B) C. Cash flow from financing activities Payment of lease liabilities Payment of interest on lease liabilities Payment of interest on lease liabilities Payment of interest on lease liabilities Proceeds from long-term borrowings (Refer note 10)		1,949
Allowances for doubtful debts and advances Exceptional items (Refer note 3, 6 and 7) Liabilities and excess provision written back Unrealised loss on exchange adjustments (net) Profit on sale of property, plant and equipment (net) Interest expenses Fair value gain on financial instruments classified as fair value through profit and loss Dividend income* Profit on sale of investments* Interest income Operating profit before working capital changes Adjustments for: Decrease in inventories (Increase) in trade and other receivables (Decrease)/Increase in trade and other payables Cash generated from operations Direct taxes paid (net) Vet cash flow generated from operating activities (A) 3. Cash flow from investing activities Purchase of property, plant and equipment/capital work-in-progress Purchase of property, plant and equipment/capital work-in-progress Purchase of property, plant and equipment/intangible assets/assets held for sale Proceeds from sale of digital publishing business Investment in fixed deposit Purchase of current investments Sale of non-current investments Sale of non-current investments Funding for subsidiary closure cost Proceeds from sale/redemption of current investments* Dividend received from subsidiary/Others* Interest received Vet cash flow from financing activities Payment of lease liabilities Payment of lease liabilities Payment of lease liabilities Payment of interest on lease liabilities Proceeds from long-term borrowings (Refer note 10)		
Exceptional items (Refer note 3, 6 and 7) Liabilities and excess provision written back Unrealised loss on exchange adjustments (net) Profit on sale of property, plant and equipment (net) Interest expenses Fair value gain on financial instruments classified as fair value through profit and loss Dividend income* Profit on sale of investments* Interest income Decrease in inventories (Increase) in trade and other receivables (Decrease)/Increase in trade and other payables Cash generated from operating activities (A) B. Cash flow generated from operating activities (A) B. Cash flow generated from operating activities (A) B. Cash flow from investing activities Purchase of property, plant and equipment/capital work-in-progress Purchase of property, plant and equipment/intangible assets/assets held for sale Proceeds from sale of digital publishing business Investment in fixed deposit Purchase of current investments Sale of non-current investments Sale of non-current investments Funding for subsidiary closure cost Proceeds from sale/redemption of current investments* Dividend received from subsidiary/Others* Interest received Net cash flow (used in) from investing activities (B) C. Cash flow from financing activities Payment of lease liabilities Payment of interest on lease liabilities	198	1,102
Liabilities and excess provision written back Unrealised loss on exchange adjustments (net) Profit on sale of property, plant and equipment (net) Interest expenses Fair value gain on financial instruments classified as fair value through profit and loss Dividend income* Profit on sale of investments* Interest income Operating profit before working capital changes Adjustments for: Decrease in inventories (Increase) in trade and other receivables (Decrease)/Increase in trade and other payables Cash generated from operations Direct taxes paid (net) Vet cash flow generated from operating activities (A) 3. Cash flow from investing activities Purchase of property, plant and equipment/capital work-in-progress Purchase of intangible assets Sale of property, plant and equipment/intangible assets/assets held for sale Proceeds from sale of digital publishing business Investment in fixed deposit Purchase of current investments Sale of non-current investments Sale of non-current investments Sale of non-current investments Sale of rom sale/redemption of current investments* Dividend received from subsidiary/Others* Interest received Vet cash flow (used in) from investing activities (B) C. Cash flow from financing activities Payment of lease liabilities Payment of interest on lease liabilities Proceeds from long-term borrowings (Refer note 10)		27
Unrealised loss on exchange adjustments (net) Profit on sale of property, plant and equipment (net) Interest expenses Fair value gain on financial instruments classified as fair value through profit and loss Dividend income* Profit on sale of investments* Interest income Operating profit before working capital changes Adjustments for: Decrease in inventories (Increase) in trade and other receivables (Decrease)/Increase in trade and other payables Cash generated from operations Direct taxes paid (net) Vet cash flow generated from operating activities (A) 3. Cash flow from investing activities Purchase of property, plant and equipment/capital work-in-progress Purchase of intangible assets Sale of property, plant and equipment/intangible assets/assets held for sale Proceeds from sale of digital publishing business Investment in fixed deposit Purchase of current investments Sale of non-current investments Sale of non-current investments Sale of non-current investments Sale of non-current investments Funding for subsidiary closure cost Proceeds from sale/redemption of current investments* Dividend received from subsidiary/Others* Interest received Vet cash flow (used in) from investing activities (B) C. Cash flow from financing activities Payment of lease liabilities Payment of interest on lease liabilities	111	
Profit on sale of property, plant and equipment (net) Interest expenses Fair value gain on financial instruments classified as fair value through profit and loss Dividend income* Profit on sale of investments* Interest income Operating profit before working capital changes Adjustments for: Decrease in inventories (Increase) in trade and other receivables (Decrease)/Increase in trade and other payables (Decrease)/Increase in trade and other payables Cash generated from operating activities (A) S. Cash flow from investing activities Purchase of property, plant and equipment/capital work-in-progress Purchase of property, plant and equipment/intangible assets/assets held for sale Proceeds from sale of digital publishing business Investment in fixed deposit Purchase of current investments Sale of non-current investments Sale of non-current investments Funding for subsidiary closure cost Proceeds from sale/redemption of current investments* Dividend received from subsidiary/Others* Interest received Net cash flow from financing activities Payment of lease liabilities Payment of lease liabilities Payment of lease liabilities Payment of interest on lease liabilities Payment of interest on lease liabilities Payment of interest on lease liabilities Proceeds from long-term borrowings (Refer note 10)	(69)	(32
Interest expenses Fair value gain on financial instruments classified as fair value through profit and loss Dividend income* Profit on sale of investments* Interest income Deperating profit before working capital changes Adjustments for: Decrease in inventories (Increase) in trade and other receivables (Decrease)/Increase in trade and other payables (Decrease)/Increase in trade and other payables Cash generated from operating activities (A) Cash flow from investing activities Purchase of property, plant and equipment/capital work-in-progress Purchase of intangible assets Sale of property, plant and equipment/capital work-in-progress Investment in fixed deposit Purchase of current investments Sale of non-current investments Sale of non-current investments Funding for subsidiary/Others* Interest received Net cash flow (used in) from investing activities (B) C. Cash flow from financing activities Payment of lease liabilities Payment of interest on lease liabilities Payment of interest on lease liabilities Proceeds from financing activities Payment of interest on lease liabilities Payment of interest on lease liabilities Proceeds from financing activities Payment of interest on lease liabilities Proceeds from long-term borrowings (Refer note 10)	2	7
Fair value gain on financial instruments classified as fair value through profit and loss Dividend income* Profit on sale of investments* Interest income Deperating profit before working capital changes Adjustments for: Decrease in inventories (Increase) in trade and other receivables (Decrease)/Increase in trade and other payables Cash generated from operations Direct taxes paid (net) Vet cash flow generated from operating activities (A) S. Cash flow from investing activities Purchase of property, plant and equipment/capital work-in-progress Purchase of intangible assets Sale of property, plant and equipment/intangible assets/assets held for sale Proceeds from sale of digital publishing business Investment in fixed deposit Purchase of current investments Sale of non-current investments Sale of non-current investments Funding for subsidiary closure cost Proceeds from sale/redemption of current investments* Dividend received from subsidiary/Others* Interest received Net cash flow (used in) from investing activities (B) C. Cash flow from financing activities Payment of lease liabilities Payment of interest on lease liabilities Proceeds from long-term borrowings (Refer note 10)	(2)	(407
through profit and loss Dividend income* Profit on sale of investments* Interest income Deperating profit before working capital changes Adjustments for: Decrease in inventories (Increase) in trade and other receivables (Decrease)/Increase in trade and other payables Cash generated from operations Direct taxes paid (net) Net cash flow generated from operating activities (A) S. Cash flow from investing activities Purchase of property, plant and equipment/capital work-in-progress Purchase of intangible assets Sale of property, plant and equipment/intangible assets/assets held for sale Proceeds from sale of digital publishing business Investment in fixed deposit Purchase of current investments Sale of non-current investments Sale of non-current investments Funding for subsidiary closure cost Proceeds from sale/redemption of current investments* Dividend received from subsidiary/Others* Interest received Net cash flow (used in) from investing activities (B) C. Cash flow from financing activities Payment of lease liabilities Payment of interest on lease liabilities Proceeds from long-term borrowings (Refer note 10)	116	450
Dividend income* Profit on sale of investments* Interest income Operating profit before working capital changes Adjustments for: Decrease in inventories (Increase) in trade and other receivables (Decrease)/Increase in trade and other payables Cash generated from operations Direct taxes paid (net) Vet cash flow generated from operating activities (A) 3. Cash flow from investing activities Purchase of property, plant and equipment/capital work-in-progress Purchase of intangible assets Sale of property, plant and equipment/intangible assets/assets held for sale Proceeds from sale of digital publishing business Investment in fixed deposit Purchase of current investments Sale of non-current investments Sale of non-current investments Funding for subsidiary closure cost Proceeds from sale/redemption of current investments* Dividend received Net cash flow (used in) from investing activities (B) C. Cash flow from financing activities Payment of lease liabilities Payment of interest on lease liabilities Proceeds from long-term borrowings (Refer note 10)	(142)	(135
Profit on sale of investments* Interest income Derating profit before working capital changes Adjustments for: Decrease in inventories (Increase) in trade and other receivables (Decrease)/Increase in trade and other payables Cash generated from operations Direct taxes paid (net) Net cash flow generated from operating activities (A) 3. Cash flow from investing activities Purchase of property, plant and equipment/capital work-in-progress Purchase of intangible assets Sale of property, plant and equipment/intangible assets/assets held for sale Proceeds from sale of digital publishing business Investment in fixed deposit Purchase of current investments Sale of non-current investments Sale of non-current investments Funding for subsidiary closure cost Proceeds from sale/redemption of current investments* Dividend received from subsidiary/Others* Interest received Net cash flow (used in) from investing activities (B) C. Cash flow from financing activities Payment of lease liabilities Payment of interest on lease liabilities Proceeds from long-term borrowings (Refer note 10)	(0.0.4)	10
Interest income Decrease in inventories Adjustments for: Decrease in inventories (Increase) in trade and other receivables (Decrease)/Increase in trade and other payables Cash generated from operations Direct taxes paid (net) Det cash flow generated from operating activities (A) Cash flow from investing activities Purchase of property, plant and equipment/capital work-in-progress Purchase of intangible assets Sale of property, plant and equipment/intangible assets/assets held for sale Proceeds from sale of digital publishing business Investment in fixed deposit Purchase of current investments Sale of non-current investments Sale of non-current investments Funding for subsidiary/Others* Interest received Vet cash flow (used in) from investing activities (B) C. Cash flow from financing activities Payment of lease liabilities Payment of interest on lease liabilities Proceeds from lease liabilities Proceeds from lease liabilities Payment of interest on lease liabilities Payment of interest on lease liabilities Proceeds from long-term borrowings (Refer note 10)	(931)	(0
Operating profit before working capital changes Adjustments for: Decrease in inventories (Increase) in trade and other receivables (Decrease)/Increase in trade and other payables Cash generated from operations Direct taxes paid (net) Net cash flow generated from operating activities (A) B. Cash flow from investing activities Purchase of property, plant and equipment/capital work-in-progress Purchase of property, plant and equipment/intangible assets/assets held for sale Proceeds from sale of digital publishing business Investment in fixed deposit Purchase of current investments Sale of non-current investments Funding for subsidiary closure cost Proceeds from sale/redemption of current investments* Dividend received from subsidiary/Others* Interest received Net cash flow (used in) from investing activities (B) C. Cash flow from financing activities Payment of lease liabilities Payment of interest on lease liabilities Payment of interest on lease liabilities Proceeds from long-term borrowings (Refer note 10)	(0)	(18
Adjustments for: Decrease in inventories (Increase) in trade and other receivables (Decrease)/Increase in trade and other payables Cash generated from operations Direct taxes paid (net) Net cash flow generated from operating activities (A) 3. Cash flow from investing activities Purchase of property, plant and equipment/capital work-in-progress Purchase of intangible assets Sale of property, plant and equipment/intangible assets/assets held for sale Proceeds from sale of digital publishing business Investment in fixed deposit Purchase of current investments Sale of non-current investments Sale of non-current investments Funding for subsidiary closure cost Proceeds from sale/redemption of current investments* Dividend received from subsidiary/Others* Interest received Net cash flow (used in) from investing activities (B) C. Cash flow from financing activities Payment of lease liabilities Payment of interest on lease liabilities Proceeds from long-term borrowings (Refer note 10)	(223)	(181
Decrease in inventories (Increase) in trade and other receivables (Decrease)/Increase in trade and other payables Cash generated from operations Direct taxes paid (net) Net cash flow generated from operating activities (A) 3. Cash flow from investing activities Purchase of property, plant and equipment/capital work-in-progress Purchase of intangible assets Sale of property, plant and equipment/intangible assets/assets held for sale Proceeds from sale of digital publishing business Investment in fixed deposit Purchase of current investments Sale of non-current investments Sale of non-current investments Funding for subsidiary closure cost Proceeds from sale/redemption of current investments* Dividend received from subsidiary/Others* Interest received Net cash flow (used in) from investing activities (B) C. Cash flow from financing activities Payment of interest on lease liabilities Payment of interest on lease liabilities Proceeds from long-term borrowings (Refer note 10)	5,628	2,762
 (Increase) in trade and other receivables (Decrease)/Increase in trade and other payables Cash generated from operations Direct taxes paid (net) Net cash flow generated from operating activities (A) Cash flow from investing activities Purchase of property, plant and equipment/capital work-in-progress Purchase of intangible assets Sale of property, plant and equipment/intangible assets/assets held for sale Proceeds from sale of digital publishing business Investment in fixed deposit Purchase of current investments Sale of non-current investments Sale of non-current investments Funding for subsidiary closure cost Proceeds from sale/redemption of current investments* Dividend received from subsidiary/Others* Interest received C. Cash flow from financing activities Payment of lease liabilities Payment of interest on lease liabilities Payment of interest on lease liabilities Proceeds from long-term borrowings (Refer note 10) 		
(Decrease)/Increase in trade and other payables Cash generated from operations Direct taxes paid (net) Net cash flow generated from operating activities (A) 3. Cash flow from investing activities Purchase of property, plant and equipment/capital work-in-progress Purchase of intangible assets Sale of property, plant and equipment/intangible assets/assets held for sale Proceeds from sale of digital publishing business Investment in fixed deposit Purchase of current investments Sale of non-current investments Sale of non-current investments Funding for subsidiary closure cost Proceeds from sale/redemption of current investments* Dividend received from subsidiary/Others* Interest received Net cash flow (used in) from investing activities (B) C. Cash flow from financing activities Payment of lease liabilities Payment of interest on lease liabilities Proceeds from long-term borrowings (Refer note 10)	4,023	2,791
Cash generated from operations Direct taxes paid (net) Net cash flow generated from operating activities (A) 3. Cash flow from investing activities Purchase of property, plant and equipment/capital work-in-progress Purchase of intangible assets Sale of property, plant and equipment/intangible assets/assets held for sale Proceeds from sale of digital publishing business Investment in fixed deposit Purchase of current investments Sale of non-current investments Sale of non-current investments Funding for subsidiary closure cost Proceeds from sale/redemption of current investments* Dividend received from subsidiary/Others* Interest received Net cash flow (used in) from investing activities (B) C. Cash flow from financing activities Payment of lease liabilities Payment of interest on lease liabilities Proceeds from long-term borrowings (Refer note 10)	(524)	(6,670
Direct taxes paid (net) Net cash flow generated from operating activities (A) 3. Cash flow from investing activities Purchase of property, plant and equipment/capital work-in-progress Purchase of intangible assets Sale of property, plant and equipment/intangible assets/assets held for sale Proceeds from sale of digital publishing business Investment in fixed deposit Purchase of current investments Sale of non-current investments Sale of non-current investments Funding for subsidiary closure cost Proceeds from sale/redemption of current investments* Dividend received from subsidiary/Others* Interest received Net cash flow (used in) from investing activities (B) C. Cash flow from financing activities Payment of lease liabilities Payment of interest on lease liabilities Proceeds from long-term borrowings (Refer note 10)	(4,474)	2,915
Net cash flow generated from operating activities (A) 3. Cash flow from investing activities Purchase of property, plant and equipment/capital work-in-progress Purchase of intangible assets Sale of property, plant and equipment/intangible assets/assets held for sale Proceeds from sale of digital publishing business Investment in fixed deposit Purchase of current investments Sale of non-current investments Funding for subsidiary closure cost Proceeds from sale/redemption of current investments* Dividend received from subsidiary/Others* Interest received Net cash flow (used in) from investing activities (B) C. Cash flow from financing activities Payment of lease liabilities Payment of interest on lease liabilities Proceeds from long-term borrowings (Refer note 10)	4,653	1,798
 3. Cash flow from investing activities Purchase of property, plant and equipment/capital work-in-progress Purchase of intangible assets Sale of property, plant and equipment/intangible assets/assets held for sale Proceeds from sale of digital publishing business Investment in fixed deposit Purchase of current investments Sale of non-current investments Funding for subsidiary closure cost Proceeds from sale/redemption of current investments* Dividend received from subsidiary/Others* Interest received Net cash flow (used in) from investing activities (B) C. Cash flow from financing activities Payment of interest on lease liabilities Payment of interest on lease liabilities Proceeds from long-term borrowings (Refer note 10) 	(1,493)	(1,049
Purchase of property, plant and equipment/capital work-in-progress Purchase of intangible assets Sale of property, plant and equipment/intangible assets/assets held for sale Proceeds from sale of digital publishing business Investment in fixed deposit Purchase of current investments Sale of non-current investments Funding for subsidiary closure cost Proceeds from sale/redemption of current investments* Dividend received from subsidiary/Others* Interest received Net cash flow (used in) from investing activities (B) C. Cash flow from financing activities Payment of lease liabilities Payment of interest on lease liabilities Proceeds from long-term borrowings (Refer note 10)	3,160	749
Purchase of intangible assets Sale of property, plant and equipment/intangible assets/assets held for sale Proceeds from sale of digital publishing business Investment in fixed deposit Purchase of current investments Sale of non-current investments Sale of non-current investments Funding for subsidiary closure cost Proceeds from sale/redemption of current investments* Dividend received from subsidiary/Others* Interest received Net cash flow (used in) from investing activities (B) C. Cash flow from financing activities Payment of lease liabilities Payment of interest on lease liabilities Proceeds from long-term borrowings (Refer note 10)		
Sale of property, plant and equipment/intangible assets/assets held for sale Proceeds from sale of digital publishing business Investment in fixed deposit Purchase of current investments Sale of non-current investments Funding for subsidiary closure cost Proceeds from sale/redemption of current investments* Dividend received from subsidiary/Others* Interest received Net cash flow (used in) from investing activities (B) C. Cash flow from financing activities Payment of lease liabilities Payment of interest on lease liabilities Proceeds from long-term borrowings (Refer note 10)	(488)	(675
for sale Proceeds from sale of digital publishing business Investment in fixed deposit Purchase of current investments Sale of non-current investments Funding for subsidiary closure cost Proceeds from sale/redemption of current investments* Dividend received from subsidiary/Others* Interest received Net cash flow (used in) from investing activities (B) C. Cash flow from financing activities Payment of lease liabilities Payment of interest on lease liabilities Proceeds from long-term borrowings (Refer note 10)	(44)	(112
Investment in fixed deposit Purchase of current investments Sale of non-current investments Funding for subsidiary closure cost Proceeds from sale/redemption of current investments* Dividend received from subsidiary/Others* Interest received Net cash flow (used in) from investing activities (B) C. Cash flow from financing activities Payment of lease liabilities Payment of interest on lease liabilities Proceeds from long-term borrowings (Refer note 10)	15	206
Purchase of current investments Sale of non-current investments Funding for subsidiary closure cost Proceeds from sale/redemption of current investments* Dividend received from subsidiary/Others* Interest received Net cash flow (used in) from investing activities (B) C. Cash flow from financing activities Payment of lease liabilities Payment of interest on lease liabilities Proceeds from long-term borrowings (Refer note 10)	10	35
Sale of non-current investments Funding for subsidiary closure cost Proceeds from sale/redemption of current investments* Dividend received from subsidiary/Others* Interest received Net cash flow (used in) from investing activities (B) C. Cash flow from financing activities Payment of lease liabilities Payment of interest on lease liabilities Proceeds from long-term borrowings (Refer note 10)	(1,000)	(20
Funding for subsidiary closure cost Proceeds from sale/redemption of current investments* Dividend received from subsidiary/Others* Interest received Net cash flow (used in) from investing activities (B) C. Cash flow from financing activities Payment of lease liabilities Payment of interest on lease liabilities Proceeds from long-term borrowings (Refer note 10)	(6,000)	
Proceeds from sale/redemption of current investments* Dividend received from subsidiary/Others* Interest received Net cash flow (used in) from investing activities (B) C. Cash flow from financing activities Payment of lease liabilities Payment of interest on lease liabilities Proceeds from long-term borrowings (Refer note 10)	9 <u>0</u> 20	18
Dividend received from subsidiary/Others* Interest received Net cash flow (used in) from investing activities (B) C. Cash flow from financing activities Payment of lease liabilities Payment of interest on lease liabilities Proceeds from long-term borrowings (Refer note 10)	(65)	(200
Interest received Net cash flow (used in) from investing activities (B) C. Cash flow from financing activities Payment of lease liabilities Payment of interest on lease liabilities Proceeds from long-term borrowings (Refer note 10)	0	-
Net cash flow (used in) from investing activities (B) C. Cash flow from financing activities Payment of lease liabilities Payment of interest on lease liabilities Proceeds from long-term borrowings (Refer note 10)	931	0
C. Cash flow from financing activities Payment of lease liabilities Payment of interest on lease liabilities Proceeds from long-term borrowings (Refer note 10)	203	178
Payment of lease liabilities Payment of interest on lease liabilities Proceeds from long-term borrowings (Refer note 10)	(6,438)	(570
Payment of interest on lease liabilities Proceeds from long-term borrowings (Refer note 10)		
Proceeds from long-term borrowings (Refer note 10)	(378)	(412
	(92)	(121
Repayment of long-term borrowings	2,003	14
	(16)	(11
Interest paid	(21)	(359
Proceeds from assignment of receivables	220	Autores R
Payment for settlement of financial commitments	-	(1,020
Net cash flow generated/(used in) financing activities (C)	1,716	(1,909
Net cash (outflow) during the period (A+B+C)	(1,562)	(1,730
Cash and cash equivalents at the beginning of the period	7,964	4,179
Net cash and cash equivalents at the end of the period	6,402	2,449

* '0' (zero) denotes amounts less than one million

2 Q Q Q







www.zee.com

Notes to standalone financial results

- 1. The above standalone financial results have been reviewed and recommended by the Audit Committee in their meeting held on 17 October 2024 and subsequently approved by the Board of Directors in their meeting held on 18 October 2024 and subjected to limited review carried out by the Statutory Auditors who have expressed unmodified review conclusion.
- 2. The above standalone financial results have been prepared in accordance with the recognition and measurement principles provided in Indian Accounting Standard (Ind AS), prescribed under Section 133 of the Companies Act, 2013 (the Act), and other accounting principles generally accepted in India and is in compliance with the presentation and disclosure requirements of Regulation 33 of the Securities and Exchange Board of India (SEBI) (Listing Obligations and Disclosure Requirements) Regulations 2015, as amended, including relevant circulars issued from time to time.
- 3. The Company had provided commitments for funding shortfalls in Debt Service Reserve Account (DSRA guarantee) in relation to certain financial facilities availed from banks by Siti Networks Limited (SNL), an unrelated entity. During the year ended 31 March 2023, the Company had reached a settlement with certain lenders of SNL. Full payments have been made in accordance with the terms of settlement and the Company has stepped into the shoes of the lenders of SNL as per the applicable law to recover the amounts from SNL, as confirmed by the Insolvency Resolution Professional (IRP) of SNL. The IRP of SNL has accepted operational creditor claims of the Company and the same will be settled as part of the overall resolution process. During the quarter ended 30 September 2024, the Company has assigned and transferred these rights to a third party for a consideration of Rs 220 million. The Company had fully provided for payments made towards the settlement amounts in earlier years and therefore, the aforementioned consideration of Rs. 220 million has been accounted for as a gain and presented under exceptional items. The Company continues to carry adequate provisions for any remaining DSRA claim.

Considering the financial condition of SNL, the Company without prejudice to its legal rights had fully provided for the balances recoverable from SNL and continues to recognise revenue from SNL on collection basis.

4. The Company in May 2016 had issued a Letter of Comfort (LOC) to the Yes Bank Limited with respect to Company's support to ATL Media Limited (ATL), an overseas wholly owned subsidiary of the Company incorporated in Mauritius. The LOC was provided confirming Company's intention, among other matters, to support ATL by infusing equity/debt for meeting all its working capital requirements, debt requirements, business expansion plans, honoring the Put Option, take or pay agreements and guarantees. ATL had entered into Put Option agreement with Living Entertainment Limited, Mauritius (LEL), a related party of the Company for acquiring the shares of a subsidiary of LEL.

In earlier years, The Company received communication from the Bank mentioning defaults committed by LEL in repayment of their loans to the Bank and calling upon the Company to support ATL in connection with honouring the Put Option. However, the Bank and LEL remained in discussion to settle the borrowing.

The Company is of the view, based on legal advice, that the LOC neither provides any guarantee, commitment or assurance to pay the Bank. On 26 June 2020, the Bank filed a plaint seeking ad-interim relief in the Hon'ble High Court of Bombay on the grounds that the aforesaid LOC provided to the Bank is a financial guarantee.

The Hon'ble High Court of Bombay, vide Orders dated 30 June 2020 and 19 August 2020 has refused/dismissed the ad-interim relief sought by the Bank, including as part of the appeal proceedings filed by the Bank that were in favour of the Company. The primary suit filed by the Bank on 26 June 2020 is yet to be heard by the Hon'ble High Court of Bombay.





se of Q



www.zee.com

The Management has assessed the nature of the LOC and based on legal advice obtained, the LOC has not been considered as a financial guarantee by the Management, which would require recognition of a liability in the books of account of the Company. Further, based on an independent valuation of ATL obtained, the Management has determined that the LOC also does not result in any executory contract that is onerous on the Company which requires any recognition of liability in the books of account of the Company.

5. a) With respect to the Scheme of Arrangement under Sections 230 to 232 of the Companies Act, 2013 (Scheme), whereby the Company and Bangla Entertainment Private Limited (BEPL) (an affiliate of Culver Max Entertainment Private Limited (CMEPL) (formerly known as Sony Pictures Networks India Private Limited), pursuant to the approval of the Board of Directors of the Company, during the quarter, the Company has entered into a non-cash settlement agreement with CMEPL and BEPL inter alia for settling all disputes related to the MCA and the Composite Scheme of Arrangement including withdrawal of all application(s), claim(s) and/or counterclaim(s) before the SIAC and relinquish all rights to file claim(s) and/or counterclaim(s) against each other including for USD 90 million termination fee and other costs. Accordingly, the Scheme cannot be made effective in terms thereof.

Under the terms of the settlement, none of the parties will have any claims or continuing obligations or liabilities to each other.

Pursuant to the above settlement, the Company has obtained approval from the NCLT vide order dated 05 September 2024 effecting recall of the order dated 10 August 2023. Further, The Company, CMEPL and BEPL have on 30 August 2024 withdrawn its application and its rights to file claim(s) and/or counterclaim(s) before SIAC. and the arbitration proceedings is terminated vide SIAC, order dated on 17 September 2024.

In light of the above, no adjustments are required to the accompanying Statement with respect to aforesaid matter.

b) Further as part of the restructuring, the employee termination and other restructuring related expenses aggregating to Rs 111 million and Rs 397 million for the quarter and half year ended 30 September 2024 respectively and Rs 220 million for year ended 31 March 2024 have been recorded and presented under exceptional item.

6. The Company has been actively pursuing liquidating / discontinuing / selling Margo Networks Private Limited (Margo). During the year ended 31 March 2024, the Company had estimated liability to fund the closure costs at Rs 324 million, which had been approved by the Board and impairment charge of Rs 21 million which were presented under exceptional items. Further, during the quarter ended 30 June 2024, the Board approved the incremental closure costs amounting to Rs 75 million which has been accounted and presented under exceptional items.

The Board in its meeting held on 31 July 2024, has approved the acquisition of balance 10,000 equity shares i.e. 20% stake of Margo for a total consideration of Rs 0.1 million, thereby, making it a 100% subsidiary of the Company upon such acquisition.

During the quarter and six months ended 30 September 2024, the management has revised the classification with respect to the recoverable amount of Rs. 809 million under arbitration between Margo and its network partner and given that Margo, based on legal opinion has a strong case and that it does not propose to sell its rights under arbitration, the same has been reclassified from held for sale to the relevant heads in the accompanying statement.





SEAD 2



299 2

ZEE ENTERTAINMENT ENTERPRISES LIMITED

CIN No : L92132MH1982PLC028767

Regd. Off. 18th Floor, A Wing, Marathon Futurex, N. M. Joshi Marg, Lower

Parel, Mumbai – 400013

www.zee.com

7. Exceptional items comprise of:

					(Rs in m	illion)
	Quarter ended on			Half Year	Year ended on	
Particulars	30-Sep-24	30-Jun-24	30-Sep-23	30-Sep-24	30-Sep-23	31-Mar-24
Merger related cost (Refer note 5(a))	- 	-	1,198	-	1,904	2,564
Restructuring cost (Refer note 5 (b))	111	286	-	397	-	220
Provision for Non-current Assets Held for Sale and Discontinued Operations (Refer Note 6)	÷	75	-	75	345	345
Assignment of receivables (Refer note 3)	(220)	-		(220)	ā	1
(Income)/Expenses - Total	(109)	361	1,198	252	2,249	3,129

 The Securities and Exchange Board of India (SEBI) had passed an ex-parte interim order dated 12 June 2023 and Confirmatory Order dated 14 August 2023 (SEBI Order) against one of the current KMP of the Company for alleged violation of Section 4(1) and 4(2)(f) of SEBI (Prohibition of Fraudulent and Unfair Trade Practices (FUTP) relating to Securities Market) Regulations, 2003.

On 30 October 2023, the Hon'ble Securities Appellate Tribunal (SAT) set aside the above order passed by SEBI granting relief to the current KMP. The SAT order also recorded that the SEBI will continue with the investigation.

Pursuant to the above, SEBI had issued various summons and sought comments/ information/explanation from Company, its subsidiary, directors under period of consideration and KMPs who have been providing information to SEBI from time to time, as requested.

With respect to the ongoing enquiry being conducted by SEBI, a writ petition challenging the same was filed by an ex-director (petitioner) before the Hon'ble Bombay High Court against SEBI during the quarter ended 31 March 2024, wherein, the Company was impleaded as a respondent. The Company had filed its reply to the writ petition. During the previous quarter, Hon'ble Bombay High Court vide order dated 26 June 2024, provided certain reliefs to the petitioner and this order has no implications with respect to the Company.

During the previous year, the Company had received a follow-up communication from the Ministry of Corporate Affairs (MCA) for the ongoing inspection under section 206(5) of the Companies Act, 2013 against which the Company had submitted its response.

The management had informed the Board of Directors that based on its review of records of the Company / subsidiary, the transactions (including refunds) relating to the Company/ subsidiary were against consideration for valid goods and services received.







www.zee.com

On 23 February 2024, the Board had constituted an "Independent Investigation Committee" (Committee) headed by and under the chairmanship of Former Judge, Allahabad High Court and comprising of 2 independent directors of the Company, to review the allegations against the Company/subsidiary with a view to safeguard interest of the shareholders.

The Committee on 08 October 2024 submitted its report to the Board of Directors of the Company after carrying out an extensive fact-checking exercise with the help of reputed external experts to verify the documents and information provided by the Company during the investigations to SEBI. The Board of Directors of the Company has taken the aforesaid report on record and noted that the transactions under investigation were found to be a part of normal course of business and no material irregularities were reported within the same. The Committee did not find any need for further corrective and disciplinary measures, policy changes or legal steps to be implemented.

The Board of Directors continues to monitor the progress of aforesaid matters. Based on the above, the management does not expect any material adverse impact on the Company / Group with respect to the above and accordingly, believes that no adjustments are required to the accompanying Statement.

9. On 26 August 2022, the Company had entered into an agreement with Star India Private Limited ("Star") for setting out the basis on which Star would be willing to grant sub-license rights in relation to television broadcasting rights of the International Cricket Council's (ICC) Men's and Under 19 (U-19) global events for a period of four years (ICC 2024-2027) on an exclusive basis (Alliance Agreement). The Company / Board had identified this acquisition of strategic importance ensuring the Company is present in all 3 segments of the media and entertainment business. The performance of the Alliance Agreement was subject to certain conditions precedent including submission of financial commitments, provision of bank guarantee and corporate guarantee and pending final ICC approval for sub-licensing to the Company.

The Company has accrued Rs. 721 million towards bank guarantee commission and interest expenses for its share of bank guarantee and deposit as per the Alliance Agreement.

During the previous year, Star had sent letters to the Company through its legal counsel alleging breach of the Alliance agreement on account of non-payment of dues for the rights in relation to first installment of the rights fee aggregating to USD 203.56 million (Rs. 16,934 million) along-with the payment for bank guarantee commission and deposit interest aggregating Rs. 170 million and financial commitments including furnishing of corporate guarantee/ confirmation as stated in the Alliance agreement. Based on the legal advice, the management believes that Star has not acted in accordance with the Alliance Agreement, and, has failed to obtain necessary approvals, execution of necessary documentation and agreements. The management also believes that Star by its conduct has breached the Alliance agreement and is in default of the terms thereof and consequently, the contract stands repudiated. The Company has already communicated to Star that the Alliance Agreement cannot be proceeded with for the reasons set out above and has also sought refund of Rs. 685 million paid to Star.

During the quarter ended 31 March 2024, Star had initiated arbitration proceedings before London Court of International Arbitration (LCIA) against the Company through its Notice of Arbitration dated 14 March 2024 (Arbitration Notice) by which it had sought specific performance of the Alliance agreement by ZEE or in the alternative had sought to compensate Star for damages that have not been quantified by Star.

Further, during the half year ended 30 September 2024, Star through its communication dated 20 June 2024, terminated the Alliance Agreement and have opted to only seek damages during the Arbitration proceedings.

During the quarter ended 30 September 2024, as per the procedural order of LCIA dated 18 July 2024, Star on 16 September 2024, filed its Statement of Case before the LCIA Arbitral Tribunal, has inter alia, sought to declare that the Alliance Agreement between Star and the Company has been validly terminated and also

5000





www.zee.com

filed for damages to be determined as of the date of the Tribunal's award (with such damages quantified, as at 31 August 2024 as proxy date of the award, at US\$940 million) along with costs, expenses and applicable interest until full payment. Based on review of the Statement of Case, no additional legal grounds of claim have been made out.

The Company categorically refute all claims and assertions made by Star including its claims for damages. The Company is taking necessary steps to defend Star's claim in the Arbitration. Currently, the arbitration is at its initial stage and the LCIA Arbitral Tribunal is yet to determine if the Company is liable in any manner. The Company will, on merits, strongly contest all unfounded claims by Star and reserves all its rights.

The Board continue to monitor the progress of aforesaid matter. Based on the available information and legal advice, the management believes that the Company has strong and valid grounds to defend any claims. Accordingly, the Company does not expect any material adverse impact with respect to the above as in its view the contract has been repudiated and no adjustments are required to the accompanying Statement.

10. In its meeting, held on 16 July 2024, the Board had approved issuance of 5% coupon unsecured, unlisted, foreign currency convertible bonds (FCCBs) of U.S.\$239 million equivalent to Rs 19,970 million, maturing in 10 years on a private placement basis to three proposed investors. The FCCBs if converted, shall be convertible into approximately 125 million equity shares of Rs.1 each in accordance with the terms of FCCB at a price of Rs. 160.20.

During the quarter ended 30 September 2024, the Company has received all regulatory approvals and has issued FCCBs aggregating USD 23.90 Million (equivalent to Rs. 2,000 million) consisting of 2,390 FCCBs of USD 1,000 each to three investors, as per the terms of issuance. The above FCCBs are accounted in accordance with IND AS 32 on Financial Instruments: Presentation and Ind AS 109 - 'Financial Instruments.

- 11. During the previous year, the Company had received show cause cum demand notice (SCN) from Indirect Tax Authorities in relation to availment of inadmissible input tax credit under Goods and Service Tax (GST) aggregating to Rs 1,736 million (inclusive of consequential interest & penalty) which forms part of contingent liability. The Company had made payments / reversal of input credit of the SCN amount under protest and to ensure the interest accrual on the same are limited. The management based on legal advice, believes that these balances are recoverable and is taking the necessary legal recourse to challenge the SCN under the available law which have been initiated.
- 12. In an earlier year, Zee Studio Limited, a subsidiary had been allotted plot of land on lease for the purpose of construction of film studio by Rajasthan State Industrial Development & Investment Corporation Limited (RIICO), Jaipur. The subsidiary had constructed the studio on the aforesaid plot of land.

This lease was subsequently cancelled by RIICO primarily on account of construction related dispute. The cancellation order was challenged by ZSL by way of review application before the concerned authorities which has been rejected vide order dated 16 October 2023.

Based on the legal opinion obtained, the subsidiary has initiated the process for further necessary action for obtaining appropriate relief (including filing of appeal at appropriate forums). The management considering the merits and facts of the case including legal opinion believes it has a strong legal position and there is no impairment of the investment in the subsidiary.

- 13. Figures for the previous year/period have been regrouped and/or reclassified wherever considered necessary.
- 14. Other income includes dividend received from a subsidiary company aggregating to Rs 931 million for quarter and half year ended 30 September 2024.

SP 9. 9 9







15. The standalone financials results until the Quarter ended 30 June 2024 were presented in INR lakhs. Effective 1 July 2024, the Company has presented the financial results in INR millions. Consequently, the results for the comparative periods have also been presented in INR millions.

For and on behalf of the Board



Place: Mumbai Date: 18 October 2024

St & b

Walker Chandiok & Co LLP L 41, Connaught Circus, Outer Circle, New Delhi – 110 001 India T +91 11 45002219 F +91 11 42787071

Independent Auditor's Review Report on Consolidated Unaudited Quarterly Financial Results and Year to Date Results of the Company pursuant to the Regulation 33 of the SEBI (Listing Obligations and Disclosure Requirements) Regulations, 2015 (as amended)

To the Board of Directors of Zee Entertainment Enterprises Limited

- 1. We have reviewed the accompanying Statement of unaudited consolidated financial results ('the Statement') of Zee Entertainment Enterprises Limited ('the Holding Company') and its subsidiaries (the Holding Company and its subsidiaries together referred to as 'the Group') and its joint venture (refer Annexure 1 for the list of subsidiaries and joint venture included in the Statement) for the quarter ended 30 September 2024 and the consolidated year to date results for the period 1 April 2024 to 30 September 2024, being submitted by the Holding Company pursuant to the requirements of Regulation 33 of the SEBI (Listing Obligations and Disclosure Requirements) Regulations, 2015 (as amended) ('Listing Regulations').
- 2. This Statement, which is the responsibility of the Holding Company's management and approved by the Holding Company's Board of Directors, has been prepared in accordance with the recognition and measurement principles laid down in Indian Accounting Standard 34, Interim Financial Reporting ('Ind AS 34'), prescribed under section 133 of the Companies Act, 2013 ('the Act'), and other accounting principles generally accepted in India and is in compliance with the presentation and disclosure requirements of Regulation 33 of the Listing Regulations. Our responsibility is to express a conclusion on the Statement based on our review.
- 3. We conducted our review of the Statement in accordance with the Standard on Review Engagements (SRE) 2410, Review of Interim Financial Information Performed by the Independent Auditor of the Entity, issued by the Institute of Chartered Accountants of India. A review of interim financial information consists of making inquiries, primarily of persons responsible for financial and accounting matters and applying analytical and other review procedures. A review is substantially less in scope than an audit conducted in accordance with the Standards on Auditing specified under section 143(10) of the Act, and consequently, does not enable us to obtain assurance that we would become aware of all significant matters that might be identified in an audit. Accordingly, we do not express an audit opinion.

We also performed procedures in accordance with the SEBI Circular CIR/CFD/CMD1/44/2019 dated 29 March 2019 issued by the SEBI under Regulation 33 (8) of the Listing Regulation, to the extent applicable.

4. Based on our review conducted and procedures performed as stated in paragraph 3 above and upon consideration of the review reports of other auditors referred to in paragraph 7 below, nothing has come to our attention that causes us to believe that the accompanying Statement, prepared in accordance with the recognition and measurement principles laid down in Ind AS 34, prescribed under section 133 of the Act, and other accounting principles generally accepted in India, has not disclosed the information required to be disclosed in accordance with the requirements of Regulation 33 of the SEBI (Listing Obligations and Disclosure Requirements) Regulations, 2015 (as amended), including the manner in which it is to be disclosed, or that it contains any material misstatement.



- 5. We draw attention to:
 - a) Note 8 to the accompanying Statement, relating to the uncertainties on account of the ultimate outcome of the ongoing investigation being conducted by the Securities and Exchange Board of India ('SEBI') and inspection being conducted by the Ministry of Corporate Affairs under Section 206(5) of the Act, with respect to certain transactions with the vendors of the Holding Company and one of the subsidiary companies. In this respect, the Board of Directors had constituted Independent Investigation Committee ('IIC') as described in the said note, which has concluded the investigation and the report was placed before the Board, noting no material irregularities and that the transactions (under investigation) were in the normal course of business. The Board and the management based on review of records of the Holding Company and its subsidiary, has determined that the transactions (including refunds) were against consideration for valid goods and services received from such vendors, and therefore no adjustments are required to the accompanying Statement.
 - b) Note 9 to the accompanying Statement describing the dispute with Star India Private Limited ('Star'), in relation to the Alliance Agreement for broadcasting rights of the International Cricket Council's ('ICC') men's global events for a period of four years in respect of which Star on 16 September 2024 has claimed, damages of USD 940 million, along with costs, expenses and applicable interest until full payment from Zee in the Statement of Case filed before the Arbitral Tribunal. The management, based on a legal opinion and its internal assessment, has determined that the Holding Company is not in default of the Alliance Agreement and believes that the claims made by Star are unfounded and legally not tenable. The Holding Company has strong and valid grounds to defend any claims in respect of above matter.

Our conclusion is not modified in respect of these matters.

6. We draw attention to Note 4 to the Statement on which the following Emphasis of Matter is given by another firm of Chartered Accountants vide their review report dated 10 October 2024 on the financial information of ATL Media Limited, a subsidiary of the Holding Company, which is reproduced by us as under:

"We draw attention to Note XX of the interim financial information, where the directors explained the reasons for not accounting for the Put Option liability.

In view of the above and based on current available information and legal advice received, the interim financial information do not include any adjustments that may be deemed necessary in respect of the fair value of the Put Option liability (including any impact in the prior periods) in the interim financial information of the Company."

Our conclusion is not qualified in respect of this matter.

7. We did not review the interim financial results of ten (10) subsidiaries included in the Statement, whose financial information before intercompany eliminations reflect total assets of ₹ 44,075 millions as at 30 September 2024, and total revenues of ₹ 1,789 millions and ₹ 3,825 millions, total net profit after tax of ₹ 106 millions and ₹ 146 millions, total comprehensive income of ₹ 106 millions and ₹ 146 millions, total comprehensive income of ₹ 106 millions and ₹ 147 millions, for the quarter and year to date period ended on 30 September 2024, respectively, and cash flows (net) of ₹ 1,182 millions for the period ended 30 September 2024, as considered in the Statement. These interim financial results have been reviewed by other auditors whose review reports have been furnished to us by the management, and our conclusion in so far as it relates to the amounts and disclosures included in respect of these



subsidiaries is based solely on the review reports of such other auditors and the procedures performed by us as stated in paragraph 3 above.

Further, of these subsidiaries, nine (9) subsidiaries are located outside India, whose interim financial results have been prepared in accordance with accounting principles generally accepted in their respective countries and which have been reviewed by other auditors under generally accepted auditing standards applicable in their respective countries. The Holding Company's management has converted the financial results of such subsidiaries from accounting principles generally accepted in India. We have reviewed these conversion adjustments made by the Holding Company's management. Our conclusion, in so far as it relates to the balances and affairs of these subsidiaries is based on the review report of other auditors and the conversion adjustments prepared by the management of the Holding Company and reviewed by us.

Our conclusion is not modified in respect of these matters with respect to our reliance on the work done by and the reports of the other auditors.

The Statement includes the interim financial information of seven (7) subsidiaries, which have 8. not been reviewed by their auditors, whose interim financial information before intercompany eliminations reflect total assets of ₹ 1,216 millions as at 30 September 2024, and total revenues of ₹ 119 millions and ₹ 245 millions, total net profit after tax of ₹ 9 millions and ₹ 37 millions, total comprehensive income of ₹ 9 millions and ₹ 37 millions, for the guarter and year to date period ended on 30 September 2024, respectively, and cash flows (net) of ₹ 10 millions for the period ended 30 September 2024 as considered in the Statement. The Statement also includes the Group's share of net profit after tax of ₹ 1 million and ₹ 2 million, and total comprehensive income of ₹ 1 million and ₹ 2 million for the quarter and year-to-date period ended on 30 September 2024, respectively, in respect of a joint venture, based on its interim financial information, which have not been reviewed by its auditors, and have been furnished to us by the Holding Company's management. Our conclusion on the Statement, in so far as it relates to the amounts and disclosures included in respect of these subsidiaries, and joint venture, are based solely on such unreviewed interim financial information. According to the information and explanations given to us by the management, these interim financial information are not material to the Group.

Our conclusion is not modified in respect of this matter with respect to our reliance on the financial information certified by the Board of Directors.

ANDIO

RED ACC

For Walker Chandiok & Co LLP Chartered Accountants Firm Registration No: 001076N/N500013

Ashish Gupta Partner Membership No. 504662

UDIN: 24504662BKGEGB9401

Place: New Delhi Date: 18 October 2024

Annexure 1

List of entities included in the Statement

. No.	Particulars
	Subsidiaries
1	Zee Studios Limited
2	Margo Networks Private Limited
3	Zee Multimedia Worldwide (Mauritius) Limited
4	ATL Media Limited
	Step Down Subsidiaries
1	Asia Multimedia Distribution Inc.
2	Zee Unimedia Limited (Ceased to be subsidiary w.e.f. 17 August 2023)
3	Asia Today Limited
4	Asia Today Singapore Pte Limited
5	Asia TV Gmbh
6	Asia TV Limited (UK)
7	Asia TV USA Limited
8	ATL Media FZ-LLC
9	Expand Fast Holdings (Singapore) Pte Limited (Struck off on 4 September 2023)
10	000 Zee CIS LLC
11	Taj TV Limited
12	Z5X Global FZ – LLC
13	Zee Entertainment Middle East FZ-LLC
14	Zee TV South Africa (Proprietary) Limited
15	000 Zee CIS Holding LLC
16	ZEE Entertainment UK Limited (Formerly known as ZEE UK Max Limited)
17	Zee Media Kenya Limited (Incorporated on 21 June 2024)
	Joint Venture
1	Media Pro Enterprise India Private Limited





Extraordinary Together

Regd. Off. 18th Floor, A Wing, Marathon Futurex, N.M.Joshi Marg, Lower Parel, Mumbai - 400013 www.zee.com

Consolidated statement of assets and liabilities

Particulars	As at 30-Sep- 2024 Unaudited	(₹ in Millions) As at 31-Mar- 2024 Audited
ASSETS		
I) Non-current assets		
(a) Property, plant and equipment	5,791	6,398
(b) Capital work-in-progress	114	93
(c) Investment properties	487	490
(d) Goodwill	3,303	3,303
(e) Other Intangible assets	1,247	1,848
(f) Intangible assets under development	1	5
(g) Investments accounted for using the equity method	24	23
(h) Financial Assets		
(i) Investments	357	368
(ii) Other financial assets	1,293	603
(i) Income-tax assets (net)	4,730	4,481
(j) Deferred tax assets (net)	4,583	4,542
(k) Other non-current assets	23	65
Total non-current assets	21,953	22,219
II) Current assets		
(a) Inventories	65,037	60 120
(b) Financial assets	03,037	69,129
(i) Investments	6,022	
(ii) Trade receivables		17,016
	16,973	alle alle
(iii) Cash and cash equivalents	9,491	11,131
(iv) Bank balances other than (iii) above	2,302	801
(v) Loans	-	-
(vi) Other financial assets	4,227	3,630
(c) Other current assets	9,156	9,725
Total current assets	113,208	111,432
III) Non-current assets classified as held for sale/disposal		0.45
		846
(Refer note 6)	38	
(Refer note 6) Total Assets (I + II + III)	135,199	134,497
iotal Assets (I + II + III)		
otal Assets (I + II + III) QUITY AND LIABILITIES		
otal Assets (I + II + III) QUITY AND LIABILITIES A) Equity	135,199	134,497 961
otal Assets (I + II + III) QUITY AND LIABILITIES .) Equity (a) Equity Share capital	135,199 961	134,497 961 107,767
otal Assets (I + II + III) QUITY AND LIABILITIES .) Equity (a) Equity Share capital (b) Other equity Total equity	135,199 961 111,612	134,497 961 107,767
Total Assets (I + II + III) SQUITY AND LIABILITIES A) Equity (a) Equity Share capital (b) Other equity Total equity B) Liabilities	135,199 961 111,612	134,497 961 107,767
Total Assets (I + II + III) CQUITY AND LIABILITIES A) Equity (a) Equity Share capital (b) Other equity Total equity 3) Liabilities I) Non current liabilities	135,199 961 111,612	134,497 961 107,767
iotal Assets (I + II + III) CQUITY AND LIABILITIES) Equity (a) Equity Share capital (b) Other equity Total equity :) Liabilities (a) Financial Liabilities (a) Financial Liabilities	135,199 961 111,612 112,573	134,497 961 107,767 108,727
otal Assets (I + II + III) QUITY AND LIABILITIES) Equity (a) Equity Share capital (b) Other equity Total equity :) Liabilities (a) Financial Liabilities (i) Long term borrowings	135,199 961 111,612	134,497 961 107,767 108,727
iotal Assets (I + II + III) CQUITY AND LIABILITIES) Equity (a) Equity Share capital (b) Other equity Total equity :) Liabilities (a) Financial Liabilities (a) Financial Liabilities	135,199 961 111,612 112,573	134,497 961 107,767 108,727 32
Total Assets (I + II + III) SQUITY AND LIABILITIES A) Equity (a) Equity Share capital (b) Other equity Total equity B) Liabilities (a) Financial Liabilities (i) Long term borrowings	135,199 961 111,612 112,573 1,533	134,497
iotal Assets (I + II + III) QUITY AND LIABILITIES (a) Equity (a) Equity Share capital (b) Other equity Total equity (c) Liabilities (c) Financial Liabilities (c) Long term borrowings (c) Lease liabilities	135,199 961 111,612 112,573 1,533 1,042	134,497 961 107,767 108,727 32 1,589
Total Assets (I + II + III) EQUITY AND LIABILITIES (a) Equity (a) Equity Share capital (b) Other equity Total equity 3) Liabilities (a) Financial Liabilities (a) Financial Liabilities (i) Long term borrowings (ii) Lease liabilities (b) Provisions	961 111,612 112,573 1,533 1,042 1,576	134,497 961 107,767 108,727 32 1,589 1,671
Total Assets (I + II + III) QUITY AND LIABILITIES (a) Equity Share capital (b) Other equity Total equity (c) Liabilities (c) Financial Liabilities (c) Enancial Liabilities (c) Long term borrowings (c) Lease liabilities (b) Provisions Total non-current liabilities	961 111,612 112,573 1,533 1,042 1,576	134,497 961 107,767 108,727 32 1,589 1,671
Total Assets (I + II + III) QUITY AND LIABILITIES (a) Equity (a) Equity Share capital (b) Other equity Total equity (c) Liabilities (a) Financial Liabilities (a) Financial Liabilities (i) Long term borrowings (ii) Lease liabilities (b) Provisions Total non-current liabilities II) Current liabilities	961 111,612 112,573 1,533 1,042 1,576	134,497 961 107,767 108,727 32 1,589 1,671 3,292
 actal Assets (I + II + III) QUITY AND LIABILITIES a) Equity (a) Equity Share capital (b) Other equity Total equity b) Liabilities (a) Financial Liabilities (a) Financial Liabilities (b) Provisions Total non-current liabilities (a) Financial liabilities 	961 111,612 112,573 1,533 1,042 1,576 4,151	134,497 961 107,767 108,727 32 1,589 1,671 3,292
 Total Assets (I + II + III) CQUITY AND LIABILITIES (a) Equity (a) Equity Share capital (b) Other equity Total equity Total equity (b) Don current liabilities (a) Financial Liabilities (i) Long term borrowings (ii) Lease liabilities (b) Provisions Total non-current liabilities (a) Financial liabilities (b) Provisions Total non-current liabilities (a) Financial liabilities (b) Provisions Total non-current liabilities (c) Financial liabilities (c) Financial liabilities (c) Financial liabilities (c) Short term borrowings 	961 111,612 112,573 1,533 1,042 1,576 4,151	134,497 961 107,767 108,727 32 1,589 1,671 3,292 23 659
actal Assets (I + II + III) QUITY AND LIABILITIES a) Equity (a) Equity Share capital (b) Other equity Total equity b) Liabilities (b) Non current liabilities (a) Financial Liabilities (b) Provisions Total non-current liabilities (b) Provisions Total non-current liabilities (a) Financial liabilities (b) Provisions Total non-current liabilities (c) Financial liabilities (c) Short term borrowings (c) Lease liabilities	961 111,612 112,573 1,533 1,042 1,576 4,151 19 707	134,497 961 107,767 108,727 32 1,589 1,671 3,292 23 659 14,356
 a cotal Assets (I + II + III) QUITY AND LIABILITIES a) Equity (a) Equity Share capital (b) Other equity Total equity b) Liabilities (a) Financial Liabilities (b) Provisions Total non-current liabilities (b) Provisions Total non-current liabilities (a) Financial liabilities (b) Provisions Total non-current liabilities (a) Financial liabilities (b) Provisions Total non-current liabilities (a) Financial liabilities (b) Short term borrowings (ii) Lease liabilities (iii) Trade payables 	135,199 961 111,612 112,573 1,533 1,042 1,576 4,151 19 707 12,403 1,732	134,497 961 107,767 108,727 32 1,589 1,671 3,292 23 659 14,356 2,816
 Total Assets (I + II + III) QUITY AND LIABILITIES A) Equity (a) Equity Share capital (b) Other equity Total equity (a) Financial Liabilities (a) Financial Liabilities (b) Provisions Total non-current liabilities (a) Financial liabilities (b) Provisions Total non-current liabilities (a) Financial liabilities (b) Provisions Total non-current liabilities (i) Short term borrowings (ii) Lease liabilities (ii) Lease liabilities (iii) Trade payables (iv) Other financial liabilities 	961 111,612 112,573 1,533 1,042 1,576 4,151 19 707 12,403 1,732 3,191	134,497 961 107,767 108,727 32 1,589 1,671 3,292 23 659 14,356 2,816 4,421
 Total Assets (I + II + III) QUITY AND LIABILITIES A) Equity (a) Equity Share capital (b) Other equity Total equity (a) Financial Liabilities (a) Financial Liabilities (b) Provisions Total non-current liabilities (a) Financial liabilities (b) Provisions Total non-current liabilities (a) Financial liabilities (b) Provisions Total non-current liabilities (a) Financial liabilities (b) Provisions Total non-current liabilities (i) Short term borrowings (ii) Lease liabilities (iii) Trade payables (iv) Other financial liabilities (b) Other current liabilities (c) Provisions 	961 111,612 112,573 1,533 1,042 1,576 4, 151 19 707 12,403 1,732 3,191 181	134,497 961 107,767 108,727 32 1,589 1,671 3,292 23 659 14,356 2,816 4,421 172
Total Assets (I + II + III) CQUITY AND LIABILITIES A) Equity (a) Equity Share capital (b) Other equity Total equity 3) Liabilities (a) Financial Liabilities (a) Financial Liabilities (i) Long term borrowings (ii) Lease liabilities (b) Provisions Total non-current liabilities (a) Financial liabilities (b) Provisions Total non-current liabilities (i) Short term borrowings (ii) Lease liabilities (i) Short term borrowings (ii) Lease liabilities (ii) Trade payables (iv) Other financial liabilities (b) Other current liabilities (c) Provisions (d) Income-tax liabilities (net)	135,199 961 111,612 112,573 1,533 1,042 1,576 4,151 19 707 12,403 1,732 3,191 181 211	134,497 961 107,767 108,727 32 1,589 1,671 3,292 23 659 14,356 2,816 4,421 172 12
Total Assets (I + II + III) CQUITY AND LIABILITIES (a) Equity Share capital (b) Other equity Total equity Total equity (a) Financial Liabilities (a) Financial Liabilities (i) Long term borrowings (ii) Lease liabilities (b) Provisions Total non-current liabilities (a) Financial liabilities (b) Provisions Total non-current liabilities (i) Short term borrowings (ii) Lease liabilities (ii) Lease liabilities (ii) Trade payables (iv) Other financial liabilities (b) Other current liabilities (c) Provisions (d) Income-tax liabilities (net) Total current liabilities	961 111,612 112,573 1,533 1,042 1,576 4, 151 19 707 12,403 1,732 3,191 181	134,497 961 107,767 108,727 32 1,589 1,671 3,292 23 659 14,356 2,816 4,421 172 12
Total Assets (I + II + III) AQUITY AND LIABILITIES (a) Equity Share capital (b) Other equity Total equity Total equity (a) Financial Liabilities (a) Financial Liabilities (i) Long term borrowings (ii) Lease liabilities (b) Provisions Total non-current liabilities (a) Financial liabilities (i) Short term borrowings (ii) Lease liabilities (a) Financial liabilities (ii) Short term borrowings (ii) Lease liabilities (iii) Trade payables (iv) Other financial liabilities (b) Other current liabilities (c) Provisions (d) Income-tax liabilities (net) Total current liabilities iabilities directly associated with assets classified as held for	961 111,612 112,573 1,533 1,042 1,576 4,151 19 707 12,403 1,732 3,191 181 211 18,444	134,497 961 107,767 108,727 32 1,589 1,671 3,292 23 659 14,356 2,816 4,421 172 12 22,459
Total Assets (I + II + III) EQUITY AND LIABILITIES A) Equity (a) Equity Share capital (b) Other equity Total equity 3) Liabilities (b) Pono current liabilities (a) Financial Liabilities (i) Long term borrowings (ii) Lease liabilities (b) Provisions Total non-current liabilities (a) Financial liabilities (b) Provisions Total non-current liabilities (i) Short term borrowings (ii) Lease liabilities (ii) Lease liabilities (iii) Trade payables (iv) Other financial liabilities (b) Other current liabilities (c) Provisions (d) Income-tax liabilities (net)	135,199 961 111,612 112,573 1,533 1,042 1,576 4,151 19 707 12,403 1,732 3,191 181 211	961 107,767 108,727 32 1,589 1,671





389.



 ZEE ENTERTAINMENT ENTERPRISES LIMITED

 Extraordinary Together
 CIN No : L92132MH1982PLC028767

 Regd. Off. 18th Floor, A Wing, Marathon Futurex, N.M.Joshi Marg, Lower Parel, Mumbai - 400013

www.zee.com

Statement of unaudited consolidated financial results for the quarter and half year ended 30 September 2024

			arter ended	on	Half Year	ended on	(₹ in Millions Year ended o	
	Particulars	30-Sep-24	30-Jun-24	30-Sep-23	30-Sep-24	30-Sep-23	31-Mar-24	
Δ	Continuing operations:	Unaudited	Unaudited	Unaudited	Unaudited	Unaudited	Audited	
	Revenue from operations							
	a) Advertisement revenue	9,017	9,113	9,792	18,130	19,201	40,57	
1	b) Subscription revenue	9,699	9,872	8,878	19,571	17,953	36,660	
	c) Other sales and services	1,291	2,320	5,708	3,611	7,062	9,13	
	Other income	337	190	718	527	862	1,293	
1	fotal income [1(a) to 1(c) + 2]	20,344	21,495	25,096	41,839	45,078	87,66	
	Expenses	7767			42,000	45,670	07,00.	
	a) Operational cost	10,615	11,770	14,254	22,385	25,687	50,393	
	b) Employee benefits expense	2,275	2,258	2,599	4,533	5,195	10,188	
	c) Finance costs	83	55	2,555	138	468	10,18	
- 2	d) Depreciation and amortisation expense	732	756	772	1,488	1,557	3,09	
	e) Fair value (gain)/loss on financial instruments at fair value through profit and loss	(22)	11					
	f) Advertisement and publicity expenses	2,593	2,896	2,731	(11)		(38	
	g) Other expenses	1,314	1,665		5,489	5,504	10,677	
	fotal expenses [3(a) to 3(g)]			1,467	2,979	2,953	6,042	
	Profit before share of profit in associate and joint venture, exceptional item and taxes	17,590	19,411	22,057	37,001	41,326	81,074	
	rom continuing operations [1+2-3]	2,754	2,084	3,039	4,838	3,752	6,591	
5 5	hare of profit of associate/joint venture	1	1	1	2	2	4	
	Profit before exceptional items and tax from continuing operations [4+5]	2,755	2,085	3,040	4,840	3,754	6,595	
	exceptional items (Refer note 3, 6, and 7)	109	(286)	(1,198)	(177)	(1,904)	(2,784	
	Profit before tax from continuing operations [6 + 7]	2,864	1,799	1,842	4,663	1,850	3,811	
	ax expense :				1,000	1,050	3,011	
	a) Current tax	899	586	1,109	1,485	1,136	2,097	
	b) Deferred tax	(130)	(44)	(566)	(174)	(623)	(278	
	otal tax expense [9(a) + 9(b)]	769	542	543	1,311	513	1,819	
	profit for the period/year from continuing operations [8 - 9]	2,095	1,257	1,299	3,352	1,337	1,992	
	Discontinuing operations (Refer note 6):	2,000	4,4.57	4,233	3,332	1,557	1,552	
	Loss)/Profit before tax from discontinuing operations	(1)	(76)	2	(77)	(583)	(501	
	ax Expense/(reversal) from discontinuing operations	(4)	(70)	71	- 1777	59	(591	
	Loss) for the period/year from discontinuing operations [11 - 12]	(1)	(76)	(69)	(77)		(13	
	rofit for the period/year	2,094	1,181	CONTRACTOR OF	(77)	(642)	(578	
	Other comprehensive income/(loss)	2,034	1,101	1,230	3,275	695	1,414	
	n respect of continuing operations:							
	A) Items that will not be reclassified to profit or loss	8						
	 a) (i) Re-measurment of defined benefit obligation b) Income-tax relating to items that will not be reclassified to profit or loss 	(63) 16	122	16	59	(155)	(85	
	B) Items that will be reclassified to profit or loss	10	(30)	(4)	(14)	39	22	
112	a) Exchange differences on translation of financial statements of	171	(8)	104	100	00	450	
	foreign operations	1/1	(0)	104	163	93	158	
	otal other comprehensive income/(loss) from continuing operations [15(A) + 15(B)]	124	84	116	208	(23)	95	
	n respect of discontinuing operations: tems that will not be reclassified to profit or loss							
	a) Re-measurment of defined benefit obligation			9	- 1. Sec.	10		
	otal other comprehensive income discontinuing operations			9		10		
	otal other comprehensive income/(loss) [15 + 16]	124	84	125	208	(13)	95	
	otal comprehensive Income [14 + 17] rofit for the period/year attributable to :	2,218	1,265	1,355	3,483	682	1,509	
	hareholders of the Company	2,094	1,181	1,230	3,275	695	1,414	
	on-controlling interests		-	0.0000000	-	-	-, -, -, -, -, -, -, -, -, -, -, -, -, -	
20 T	otal comprehensive income attributable to							
	hareholders of the Company	2,218	1,265	1,355	3,483	682	1,509	
	ion-controlling interests aid-up Equity share capital (face value of ₹ 1/- each)	- 961	-	0.01				
	ther equity	901	961	961	961	961	961	
	arnings per equity share from continuing operations(not annualised for the quarter):						107,767	
	asic (₹)	2.18	1.31	1.35	3.49	1.39	2.07	
D	iluted (र)	2.18	1.31	1.35	3.49	1.39	2.07	
	E 12			1.00	0.10	2.00	2.07	
4 E	arnings per equity share from discontinuing operations (not annualised for the quarter) :							
В	asic (₹)	(0.00)	(0.08)	(0.07)	(0.08)	(0.67)	(0.60	
D	iluted (₹)	(0.00)	(0.08)	(0.07)	(0.08)	(0.67)	(0.60	
	arnings per equity share from total operation (not annualised for the quarter) :							
В	asic (₹)	2.18	1.23	1.28	3.41	0.72	1.47	
	iluted (₹)		1.23					

20 Da







ZEE ENTERTAINMENT ENTERPRISES LIMITED

CIN No : L92132MH1982PLC028767

Regd. Off. 18th Floor, A Wing, Marathon Futurex, N.M.Joshi Marg, Lower Parel, Mumbai - 400013

www.zee.com

Statement of unaudited consolidated cash flow for the half year ended 30 September 2024

Particulars	30-Sep-24 Unaudited	30-Sep-23 Unaudited
A.Cash flow from operating activities		
Profit/(loss) before tax from:		
Continuing operations	4,663	1,850
Discontinuing operations (Refer note 6)	(77)	(583
Adjustments for:		
Depreciation and amortisation expense	1,488	1,635
Allowances for doubtful debts and advances	242	100
Exceptional items (Refer note 3, 6 and 7)	111	-
Liabilities and excess provision written back	(69)	(59)
Unrealised loss on exchange adjustments (net)	2	9
Profit on sale of Property, plant and equipment (net)	(2)	(402
Profit on sale of investments*	(0)	(19)
Interest expenses	135	472
Fair value gain on financial instruments classified as fair value through profit and loss	(11)	(38)
Share of profit in associate and joint venture	(2)	(2)
Dividend income*		(0)
Interest income	(283)	(203)
Operating profit before working capital changes	6,197	2,760
Adjustments for:		and the second
Decrease in inventories	4,118	2,874
(Increase) in trade and other receivables	(289)	(6,568
(Decrease)/Increase in trade and other payables	(4,035)	1,772
Cash generated from operations	5,991	838
Direct taxes paid (net)	(1,535)	(945)
Cash flow generated/(used in) operating activities (A)	4,456	(107)
B. Cash flow from investing activities		
	(530)	10151
Purchase of property, plant and equipment/capital work-in-progress	(528)	(415)
Purchase of intangible assets Sale of property, plant and equipment/intangible assets/assets held	(58)	(390)
for sale	33	206
Proceeds from sale of digital publishing business	10	35
Investment in fixed deposit	(2,216)	(45)
Proceeds from fixed deposits	(2,210)	(45)
Sale of non-current investments	/12	18
Purchase of current investments	Mathematica	18
	(6,000)	
Proceeds from sale/redemption of current investments*	0	1
Dividend received*	-	0
Interest received	273	210
Net cash flow (used in) investing activities (B)	(7,774)	(380)
C. Cash flow from financing activities		
Proceeds from long-term borrowings (Refer note 10)	2,003	14
Payment of lease liabilities	(407)	(429)
Payment of interest on lease liabilities	(95)	(125)
Repayment of long-term borrowings	(16)	(11)
Interest paid	(36)	(378)
Proceeds from receipt on assignment of receivables	220	(578)
Payment for settlement of financial commitments	220	(1,020)
Net cash flow generated/(used in) financing activities (C)	1,669	and the second sec
		(1,949)
Net cash (outflow) during the year (A+B+C)	(1,649)	(2,436)
Cash and cash equivalents classified as held for sale Effect of exchange differences on translation of foreign currency cash	5	(14)
and cash equivalents	9	31
Cash and cash equivalents at the beginning of the period	11,131	7,179
Net cash and cash equivalents at the end of the period	9,491	4,760
* '0' (zero) denotes amounts less than one million	-,	.,



Mumbal Lim

styp??



SEN. DI

ZEE ENTERTAINMENT ENTERPRISES LIMITED CIN No : L92132MH1982PLC028767 Regd. Off. 18th Floor, A Wing, Marathon Futurex, N. M. Joshi Marg, Lower Parel, Mumbai – 400013 www.zee.com

Notes to consolidated financial results

- The above consolidated financial results have been reviewed and recommended by the Audit Committee in their meeting held on 17 October 2024 and subsequently approved by the Board of Directors in their meeting held on 18 October 2024 and subjected to limited review carried out by the Statutory Auditors who have expressed unmodified review conclusion.
- 2. The above consolidated financial results have been prepared in accordance with the recognition and measurement principles provided in Indian Accounting Standard (Ind AS), prescribed under Section 133 of the Companies Act, 2013 (the Act), and other accounting principles generally accepted in India and is in compliance with the presentation and disclosure requirements of Regulation 33 of the Securities and Exchange Board of India (SEBI) (Listing Obligations and Disclosure Requirements) Regulations 2015, as amended, including relevant circulars issued from time to time.
- 3. The Company had provided commitments for funding shortfalls in Debt Service Reserve Account (DSRA guarantee) in relation to certain financial facilities availed from banks by Siti Networks Limited (SNL), an unrelated entity. During the year ended 31 March 2023, the Company had reached a settlement with certain lenders of SNL. Full payments have been made in accordance with the terms of settlement and the Company has stepped into the shoes of the lenders of SNL as per the applicable law to recover the amounts from SNL, as confirmed by the Insolvency Resolution Professional (IRP) of SNL. The IRP of SNL has accepted operational creditor claims of the Company and the same will be settled as part of the overall resolution process. During the quarter ended 30 September 2024, the Company has assigned and transferred these rights to a third party for a consideration of Rs 220 million. The Company had fully provided for payments made towards the settlement amounts in earlier years and therefore, the aforementioned consideration of Rs. 220 million has been accounted for as a gain and presented under exceptional items. The Company continues to carry adequate provisions for any remaining DSRA claim.

Considering the financial condition of SNL, the Company without prejudice to its legal rights had fully provided for the balances recoverable from SNL and continues to recognise revenue from SNL on collection basis.

4. ATL Media Limited (ATL), an overseas wholly owned subsidiary of the Company incorporated in Mauritius, is engaged in broadcasting business. Living Entertainment Limited, Mauritius (LEL), a related party of the Company, is a content provider. During the financial year ended 31 March 2016, ATL had entered a Put Option agreement with LEL to acquire the issued share capital to the extent of 64.38% held by LEL in Veria International Limited (VIL) (another related party of the Company) at an exercise price of \$ 105 million. The exercise period of the Put Option was from the agreement date till the expiry date, i.e. 30 July 2019. In order to secure a borrowing, from Axis Bank Limited and Yes Bank Limited (Bank), LEL had assigned all its right, title, benefit and interest under the said Put Option agreement in favour of Axis Bank, DIFC branch, the security trustee for the benefit of Axis Bank Limited and Yes Bank Limited. The Put Option agreement was amended and renewed by the parties (ATL and LEL) on 29 July 2019 and extended till 30 December 2026 based on certain representations made by LEL and the exercise price was set at \$52.50 million (Rs 4,399 million as at 30 September 2024, Rs 4,377 million as at 30 June 2024, Rs 4,375 million as at 31 March 2024, and Rs 4,363 million as at 30 September 2023) for the same quantum of shares as per the earlier Put Option agreement and LEL extended the assignment of the Put Option to the security trustee.







www.zee.com

During the financial year ended 31 March 2020, the Bank invoked the Put Option pursuant to the assignment and demanded ATL to pay the exercise price. Subsequently, upon inquiry, ATL became aware of certain misrepresentations by LEL at the time of renewal of the Put Option agreement and consequently, ATL has rescinded the Put Option from the renewal date of the Put Option agreement and also filed a suit against LEL and the security trustee of the said Bank (security trustee subsequently excluded in the amended plaint filed during the quarter ended 30 September 2021) in the Hon'ble Supreme Court of Mauritius for inter-alia declaration that the amended Put Option agreement has been properly rescinded and no longer binding and enforceable. The matter is now sub-judice in the court in Mauritius.

On 23 January 2024, the subsidiary has received a pre-litigation notice from security trustee in relation to this matter demanding the Company to fulfill its obligation under the Put Option agreement. The management believes that the legal notice is not tenable as the underlying instrument i.e. Put Option agreement is a matter of litigation and hence sub-judice in the Court in Mauritius.

As per the legal advice sought by ATL, it has a arguable case to the effect that the Put Option Amendment Deed has been properly rescinded by the Company and is no longer binding and enforceable against the Company, the Company has a reasonable chance of success in this respect in the Amended plaint. ATL does not consider that any liability will devolve on it and hence has not recognized any liability towards the fair value of the Put Option in its books of account.

The statutory auditors of the Group have put an Emphasis of Matter (EOM) paragraph on this matter in their review/audit report on the quarter ended 30 June 2024 and quarter and six months ended 30 September 2023 and year ended 31 March 2024 respectively based on a similar EOM by the auditors of ATL in Mauritius.

5. a) With respect to the Scheme of Arrangement under Sections 230 to 232 of the Companies Act, 2013 (Scheme), whereby the Company and Bangla Entertainment Private Limited (BEPL) (an affiliate of Culver Max Entertainment Private Limited (CMEPL) (formerly known as Sony Pictures Networks India Private Limited), pursuant to the approval of the Board of Directors of the Company, during the quarter, the Company has entered into a non-cash settlement agreement with CMEPL and BEPL inter alia for settling all disputes related to the MCA and the Composite Scheme of Arrangement including withdrawal of all application(s), claim(s) and/or counterclaim(s) before the SIAC and relinquish all rights to file claim(s) and/or counterclaim(s) to the made effective in terms thereof.

Under the terms of the settlement, none of the parties will have any claims or continuing obligations or liabilities to each other.

Pursuant to the above settlement, the Company has obtained approval from the NCLT vide order dated 05 September 2024 effecting recall of the order dated 10 August 2023. Further, The Company, CMEPL and BEPL have on 30 August 2024 withdrawn its application and its rights to file claim(s) and/or counterclaim(s) before SIAC and the arbitration proceedings is terminated vide SIAC, order dated on 17 September 2024.

In light of the above, no adjustments are required to the accompanying Statement with respect to aforesaid matter.

b) Further as part of the restructuring, the employee termination and other restructuring related expenses aggregating to Rs 111 million and Rs 397 million for the quarter and half year ended 30 September 2024 respectively and Rs 220 million for year ended 31 March 2024 have been recorded and presented under exceptional item.





329.42



www.zee.com

- 6. The management of the Group had as part of its portfolio rationalisation initiative was in the process of either liquidating / discontinuing / selling certain entities (primarily Margo Networks Private Limited) and there is no change in management intention. The management has classified the net assets in relation to these entities as Non-current Assets held for sale/disposal under IND AS 105 ("Non-current Assets Held for Sale and Discontinued Operations"). The results of the operation of these entities have been presented separately in the profit and loss account as discontinuing operations. Considering these assets are held for sale, the assets have been recorded at their respective realisable values.
 - a) During the year ended 31 March 2024, in line with the decision of the Board to fund the closure cost, the Group had recorded an additional charge on account of committed closure costs as an exceptional item aggregating to Rs.324 million. Further, during the quarter ended 30 June 2024, the Board approved the incremental closure costs amounting to Rs 75 million. These closure costs had been accounted and presented as exceptional items within discontinuing operations.
 - b) The Board in its meeting held on 31 July 2024, has approved the acquisition of balance 10,000 equity shares i.e. 20% stake of Margo for a total consideration of Rs 0.1 million, thereby, making it a 100% subsidiary of the Company upon such acquisition.

During the quarter and six months ended 30 September 2024, the management has revised the classification with respect to the recoverable amount of Rs. 809 million under arbitration between Margo and its network partner and given that Margo, based on legal opinion has a strong case and that it does not propose to sell its rights under arbitration, the same has been reclassified from held for sale to the relevant heads in the accompanying statement.

Particulars	Qu	arter ended	on	Half Year	Half Year ended on en	
	30-Sep-24	30-Jun-24	30-Sep-23	30-Sep-24	30-Sep-23	31-Mar-24
Total Income	-	-	12	-	26	30
Total Expenses	(1)	(1)	(10)	(2)	(285)	(297)
(loss)/Profit before Tax & exceptional items	(1)	(1)	2	(2)	(259)	(267)
Exceptional items	-	(75)		(75)	(324)	(324)
(loss)/Profit before Tax	(1)	(76)	2	(77)	(583)	(591)
Less: Total tax expenses/(reversal)	-	-	71	•	59	(13)
Net (loss) / profit for period/year	(1)	(76)	(69)	(77)	(642)	(578)

(Rs in million)

b) During the Half year ended 30 September 2024, Zee Media Kenya Limited, was incorporated in Kenya on 21 June 2024, as a wholly owned subsidiary of Zee Entertainment UK Limited.





SP & Y



38 9 Y

ZEE ENTERTAINMENT ENTERPRISES LIMITED

CIN No: L92132MH1982PLC028767

Regd. Off. 18th Floor, A Wing, Marathon Futurex, N. M. Joshi Marg, Lower

Parel, Mumbai – 400013

www.zee.com

7. Exceptional items comprise of:

					(Rs ii	n million)
Particulars	Qua	irter ended	on	Half Year e	nded on	Year ended on
	30- Sep - 24	30-Jun- 24	30- Sep - 23	30-Sep-24	30-Sep- 23	31-Mar-24
Merger related cost (Refer note 5 (a))		1	1,198	-	1,904	2,564
Restructuring cost (Refer note 5 (b))	111	286		397	-	220
Assignment of receivables (Refer note 3)	(220)			(220)		
(Income)/Expenses – Total	(109)	286	1,198	177	1,904	2,784

 The Securities and Exchange Board of India (SEBI) had passed an ex-parte interim order dated 12 June 2023 and Confirmatory Order dated 14 August 2023 (SEBI Order) against one of the current KMP of the Company for alleged violation of Section 4(1) and 4(2)(f) of SEBI (Prohibition of Fraudulent and Unfair Trade Practices (FUTP) relating to Securities Market) Regulations, 2003.

On 30 October 2023, the Hon'ble Securities Appellate Tribunal (SAT) set aside the above order passed by SEBI granting relief to the current KMP. The SAT order also recorded that the SEBI will continue with the investigation.

Pursuant to the above, SEBI had issued various summons and sought comments/ information/explanation from Company, its subsidiary, directors under period of consideration and KMPs who have been providing information to SEBI from time to time, as requested.

With respect to the ongoing enquiry being conducted by SEBI, a writ petition challenging the same was been filed by an ex-director (Petitioner) before the Hon'ble Bombay High Court against SEBI during the quarter ended 31 March 2024, wherein, the Company has been impleaded as a respondent. The Company had filed its reply to the writ petition. During the previous quarter, Hon'ble Bombay High Court vide order dated 26 June 2024, provided certain reliefs to the petitioner and this order has no implications with respect to the Company.

During the previous year, the Company had received a follow-up communication from the Ministry of Corporate Affairs (MCA) for the ongoing inspection under section 206(5) of the Companies Act, 2013 against which the Company had submitted its response.

The management had informed the Board of Directors that based on its review of records of the Company / subsidiary, the transactions (including refunds) relating to the Company/ subsidiary were against consideration for valid goods and services received.

On 23 February 2024, the Board had constituted an "Independent Investigation Committee" (Committee) headed by and under the chairmanship of Former Judge, Allahabad High Court and comprising of 2 independent directors of the Company, to review the allegations against the Company/subsidiary with a view to safeguard interest of the shareholders.







The Committee has on 08 October 2024 submitted its report to the Board of Directors of the Company after carrying out an extensive fact-checking exercise with the help of reputed external experts to verify the documents and information provided by the Company during the investigations to SEBI. The Board of Directors of the Company has taken the same on record and noted that the transactions under investigation were found to be a part of normal course of business and no material irregularities were reported within the same. The Committee did not find any need for further corrective and disciplinary

measures, policy changes or legal steps to be implemented.

The Board of Directors continues to monitor the progress of aforesaid matters. Based on the above, the management does not expect any material adverse impact on the Company / Group with respect to the above and accordingly, believes that no adjustments are required to the accompanying Statement.

9. On 26 August 2022, the Company had entered into an agreement with Star India Private Limited ("Star") for setting out the basis on which Star would be willing to grant sub-license rights in relation to television broadcasting rights of the International Cricket Council's (ICC) Men's and Under 19 (U-19) global events for a period of four years (ICC 2024-2027) on an exclusive basis (Alliance Agreement). The Company / Board had identified this acquisition of strategic importance ensuring the Company is present in all 3 segments of the media and entertainment business. The performance of the Alliance Agreement was subject to certain conditions precedent including submission of financial commitments, provision of bank guarantee and corporate guarantee and pending final ICC approval for sub-licensing to the Company.

The Company has accrued Rs. 721 million towards bank guarantee commission and interest expenses for its share of bank guarantee and deposit as per the Alliance Agreement.

During the previous year, Star had sent letters to the Company through its legal counsel alleging breach of the Alliance agreement on account of non-payment of dues for the rights in relation to first installment of the rights fee aggregating to USD 203.56 million (Rs. 16,934 million) along-with the payment for bank guarantee commission and deposit interest aggregating Rs. 170 million and financial commitments including furnishing of corporate guarantee/ confirmation as stated in the Alliance agreement. Based on the legal advice, the management believes that Star has not acted in accordance with the Alliance Agreement, and has failed to obtain necessary approvals, execution of necessary documentation and agreements. The management also believes that Star by its conduct has breached the Alliance agreement and is in default of the terms thereof and consequently, the contract stands repudiated. The Company has already communicated to Star that the Alliance Agreement cannot be proceeded with for the reasons set out above and has also sought refund of Rs. 685 million paid to Star.

During the quarter ended 31 March 2024, Star had initiated arbitration proceedings before London Court of International Arbitration (LCIA) against the Company through its Notice of Arbitration dated 14 March 2024 (Arbitration Notice) by which it had sought specific performance of the Alliance agreement by ZEE or in the alternative had sought to compensate Star for damages that have not been quantified by Star.

Further, during the half year ended 30 September 2024, Star through its communication dated 20 June 2024, terminated the Alliance Agreement and have opted to only seek damages during the Arbitration proceedings.

During the quarter ended 30 September 2024, as per the procedural order of LCIA dated 18 July 2024, Star on 16 September 2024, filed its Statement of Case before the LCIA Arbitral Tribunal, has inter alia, sought to declare that the Alliance Agreement between Star and the Company has been validly terminated and also filed for damages to be determined as of the date of the Tribunal's award (with such damages quantified, as at 31 August 2024 as proxy date of the award, at US\$940 million) along with costs, expenses and applicable interest until full payment. Based on review of the Statement of Case, no additional legal grounds of claim have been made out.

SR 9!







The Company categorically refute all claims and assertions made by Star including its claims for damages. The Company is taking necessary steps to defend Star's claim in the Arbitration. Currently, the arbitration is at its initial stage and the LCIA Arbitral Tribunal is yet to determine if the Company is liable in any manner. The Company will, on merits, strongly contest all unfounded claims by Star and reserves all its rights.

The Board continues to monitor the progress of aforesaid matter. Based on the available information and legal advice, the management believes that the Company has strong and valid grounds to defend any claims. Accordingly, the Company does not expect any material adverse impact with respect to the above as in its view the contract has been repudiated and no adjustments are required to the accompanying Statement.

10. In its meeting, held on 16 July 2024, the Board, had approved issuance of 5% coupon unsecured, unlisted, foreign currency convertible bonds (FCCBs) of U.S.\$239 million equivalent to Rs 19,970 million maturing in 10 years on a private placement basis to three proposed investors. The FCCBs if converted, shall be convertible into approximately 125 million equity shares of Rs.1 each in accordance with the terms of FCCB at a price of Rs 160.20.

During the quarter ended 30 September 2024, the Company has received all regulatory approvals and has issued FCCBs aggregating USD 23.90 Million (equivalent to Rs. 2,000 million) consisting of 2,390 FCCBs of USD 1,000 each to three investors, as per the terms of issuance. The above FCCBs are accounted in accordance with IND AS 32 on Financial Instruments: Presentation and Ind AS 109 - 'Financial Instruments.

- 11. During the previous year, the Company had received show cause cum demand notice (SCN) from Indirect Tax Authorities in relation to availment of inadmissible input tax credit under Goods and Service Tax (GST) aggregating to Rs 1,736 million (inclusive of consequential interest & penalty) which forms part of contingent liability. The Company had made payments / reversal of input credit of the SCN amount under protest and to ensure the interest accrual on the same are limited. The management based on legal advice, believes that these balances are recoverable and is taking the necessary legal recourse to challenge the SCN under the available law which have been initiated.
- 12. In an earlier year, Zee Studio Limited, a subsidiary had been allotted plot of land on lease for the purpose of construction of film studio by Rajasthan State Industrial Development & Investment Corporation Limited (RIICO), Jaipur. The subsidiary had constructed the studio on the aforesaid plot of land.

This lease was subsequently cancelled by RIICO primarily on account of construction related dispute. The cancellation order was challenged by ZSL by way of review application before the concerned authorities which has been rejected vide order dated 16 October 2023.

Based on the legal opinion obtained, the subsidiary has initiated the process for further necessary action for obtaining appropriate relief (including filing of appeal at appropriate forums). The management considering the merits and facts of the case including legal opinion believes it has a strong legal position and there is no impairment required to be carried out to the aforesaid assets.

- 13. The Group operates in a single reporting segment namely 'Content and Broadcasting'.
- 14. The standalone financial results for the quarter and half year ended 30 September 2024 are available on the Company's website i.e. www.zee.com under Investor Information section and on the stock exchange websites i.e. www.bseindia.com and <u>www.nseindia.com</u>.





30 9 2 9



- 15. Figures for the previous year/period have been regrouped and/or reclassified wherever considered necessary.
- 16. The Consolidated financials results until the Quarter ended 30 June 2024 were presented in INR lakhs. Effective 1 July 2024, the Group has presented the financial results in INR millions. Consequently, the results for the comparative periods have also been presented in INR millions.

For and on behalf of the Board Zee Entertainment Enterprises Limited Ente Punit Goenka Managing Director & CEO

Place: Mumbai Date: 18 October 2024

244



Earnings Update for Q2 FY25

Zee Entertainment Enterprises Limited – 18 October 2024

Extraordinary Together

Disclaimer



Safe Harbor Statement: This Release/Communication, except for the historical information, may contain statements, including the words or phrases such as 'expects, anticipates, intends, will, would, undertakes, aims, estimates, contemplates, seeks to, objective, goal, projects, should' and similar expressions or variations of these expressions or negatives of these terms indicating future performance or results, financial or otherwise, which are forward looking statements. These forward looking statements are based on certain expectations, assumptions, anticipated developments and other factors which are not limited to, risk and uncertainties regarding fluctuations in earnings, market growth, intense competition and the pricing environment in the market, consumption level, ability to maintain and manage key customer relationship and supply chain sources and those factors which may affect our ability to implement business strategies successfully, namely changes in regulatory environments, political instability, change in international oil prices and input costs and new or changed priorities of the trade. The Company, therefore, cannot guarantee that the forward-looking statements made herein shall be realized. The Company, based on changes as stated above, may alter, amend, modify or make necessary corrective changes in any manner to any such forward looking statement contained herein or make written or oral forward-looking statements as may be required from time to time on the basis of subsequent developments and events. The Company does not undertake any obligation to update forward looking statements that may be made from time to time by or on behalf of the Company to reflect the events or circumstances after the date hereof.

This document should be read in conjunction with the published financial results. Certain analysis undertaken and represented in this document may constitute an estimate or interpretation and may differ from the actual underlying results.

Use of Operating Metrics: The operating metrics reported in this presentation are calculated using internal company data. While these numbers are based on what we believe to be reasonable estimates for the applicable period of measurement, there are some inherent challenges in these measurements. The methodologies used to measure these metrics are susceptible to source issues, calculation or other technical errors. We regularly review our processes for calculating these metrics, and from time to time we may discover inconsistencies in our metrics or may make adjustments to improve their accuracy, which can result in adjustments to previously disclosed metrics. In addition, our metrics will differ from estimates published by third parties due to differences in methodology.

Content

Making Steady Progress

Q2 FY25 Key Performance Highlights

Jelling and

Business Performance

H1 & Q2 FY25 Financial Performance

Growth Strategy

Altre Milli

13

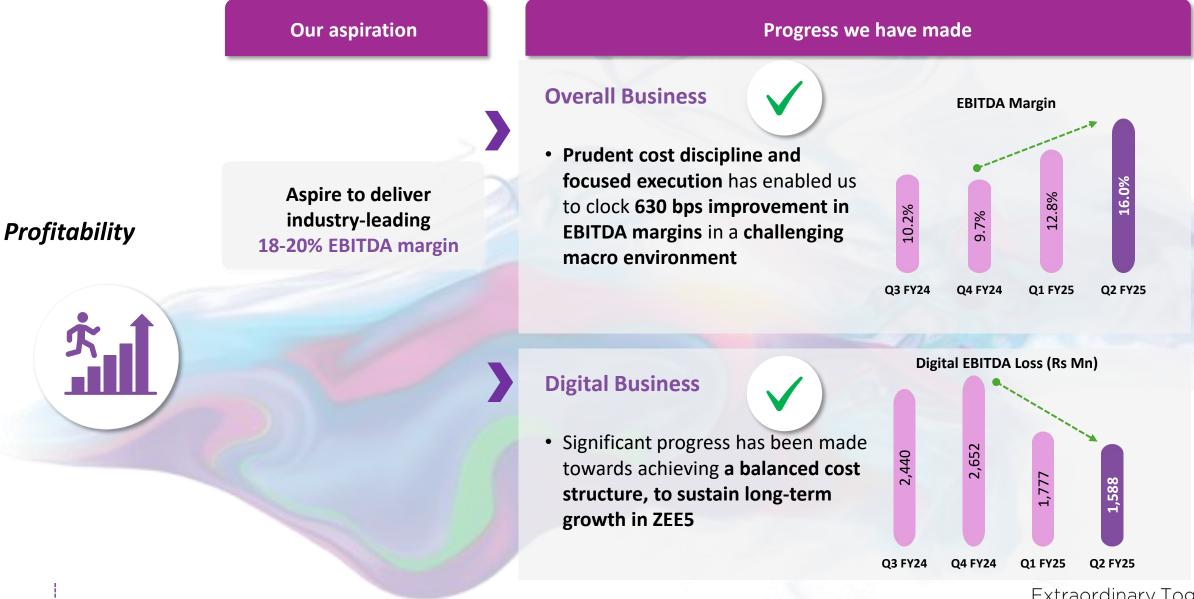
19





Making Steady Progress on Financial Objectives (2/3)

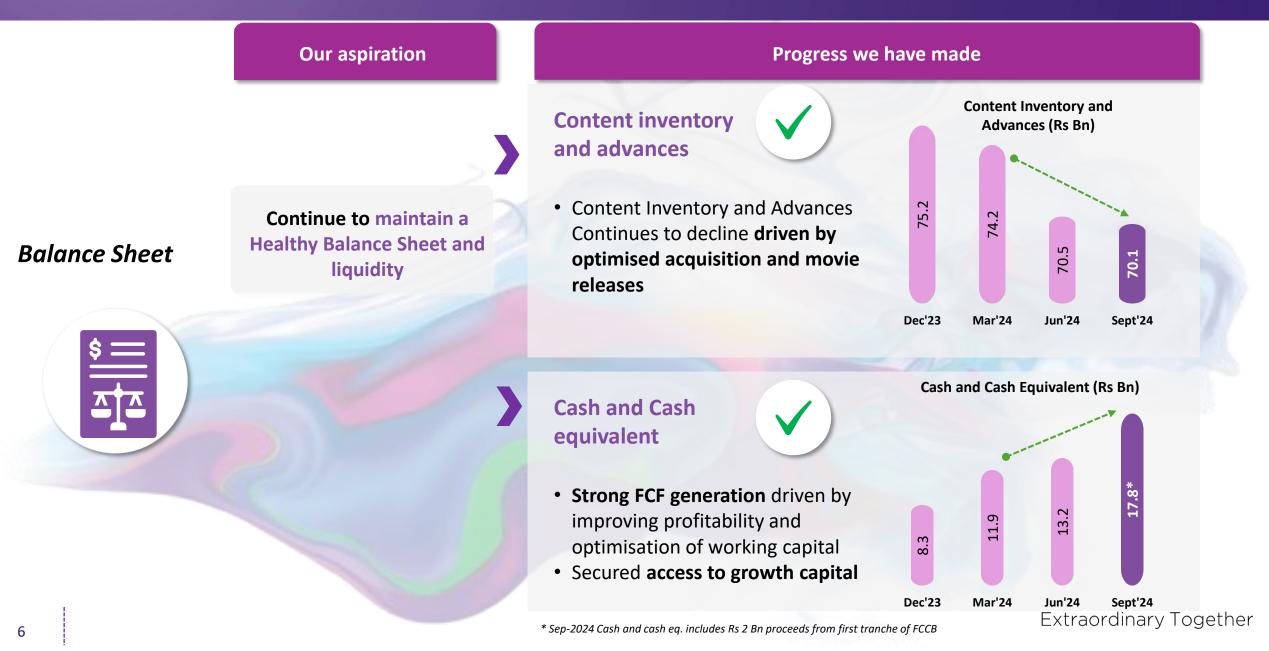




Extraordinary Together

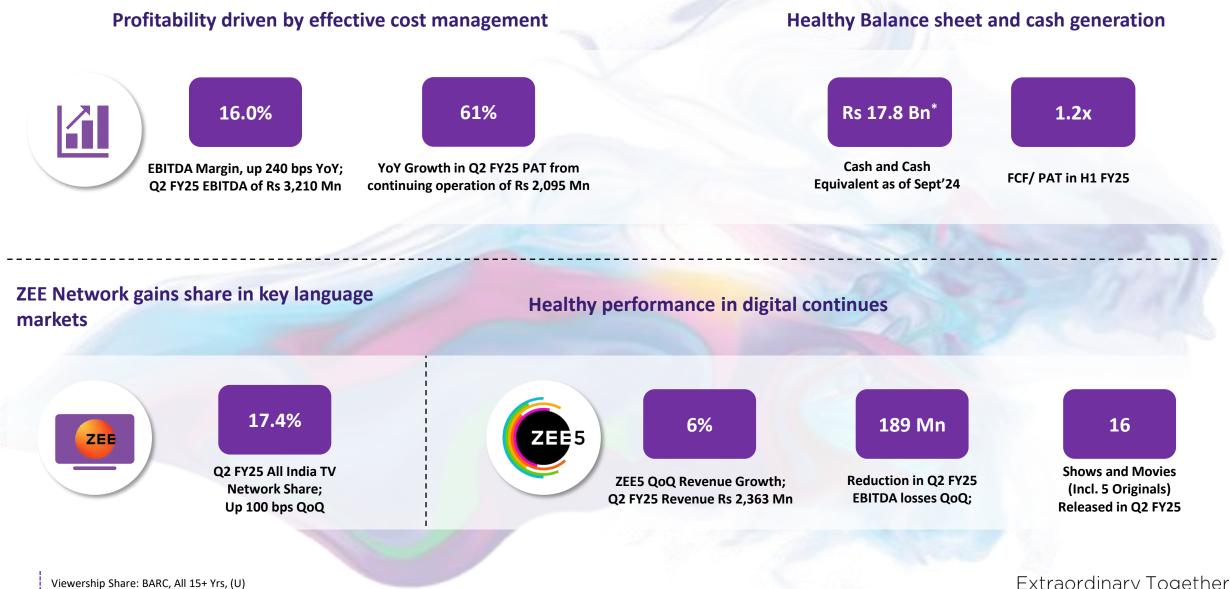
Making Steady Progress on Financial Objectives (3/3)





Q2 FY25 Key Performance Highlights





* Cash and cash eq. includes Rs 2 Bn proceeds from first tranche of FCCB

7

Extraordinary Together

Business Performance

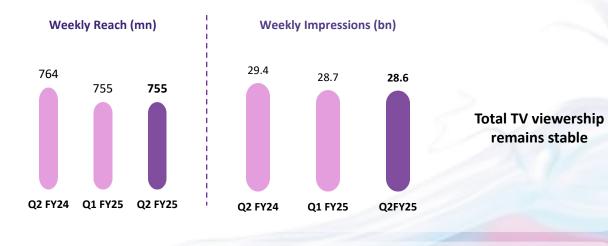
From giving India its first private satellite TV channel in 1992, to reaching 1.3 billion viewers around the world through linear and digital platforms. ZEE, today, is the global entertainment go-to, with an integrated team creating and serving extraordinary content.

Extraordinary Together

Domestic Linear: TV Landscape Stable; Zee Network Share Up 100 bps QoQ, Well Placed to Capitalise On Ad Environment Recovery



Industry TV Reach and Impressions



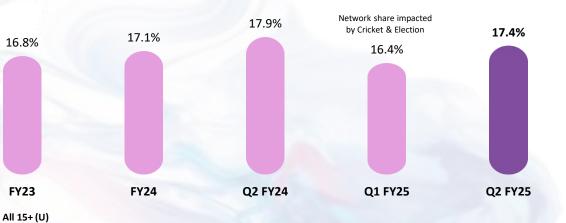
Invest & Grow z == தமிழ் 🔺 🖬 = मराठी **Strengthen & Monetize** ZEEସାର୍ଥକ **ZEE**বাংলা 23=ಕನಡ ZEEతెలుగు ZEECINEMA

Viewership Focus:

Zee TV, Zee Marathi and Zee Tamil

Monetization Focus:

Zee Kannada, Zee Bangla, Zee Sarthak, Zee Punjabi, Zee Telugu & Hindi movies/ Cinema



ZEE Network Share

Key Launches in Q2FY25









Extraordinary Together

TV reach & Impression Source: BARC, All 2+ Yrs, (U + R)

Impression is defined as the total human-minutes of viewing of content, averaged per minute across total duration.

9

ZEEਪੰਜਾਬੀ

ZEE5: Significant Progress Made Towards Streamlining the Overall Cost Structure



> Healthy trends in usage and engagement metrics continue.

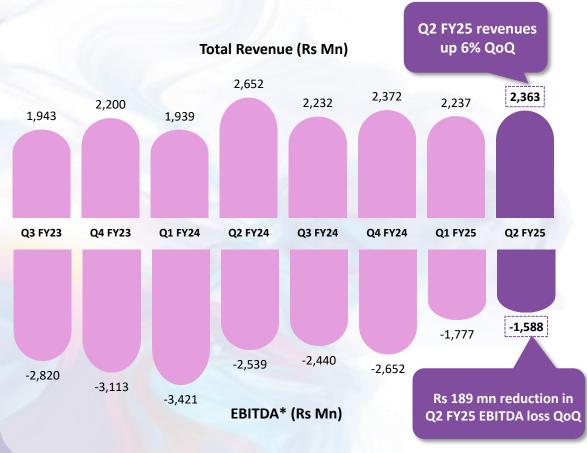
Key

Highlights

10

- > Focused on maintaining a balanced cost structure, to sustain long-term growth.
- Expect performance improvement momentum to sustain in H2, with growth providing some operating leverage.
- > 16 shows and movies released during the quarter including 5 originals





*EBITDA loss excludes costs incurred by the business on ZEEL network; ZEE5 Revenue and EBITDA includes Zee's other digital businesses

OFFICIAL

ZEE Studio: 2 Hindi and 2 Other Language Movies Released During Q2 FY25






Produced by ZEE Studio

Produced by ZEE Studio

Produced by ZEE Studio



Other Language Movies

Distributed by ZEE Studio

Zee Music Company (ZMC) 2nd Largest Music Label with ~156 Mn Subscribers on YouTube



Q2 FY25 Key Catalogue Additions










All ZMC YouTube Channels Video Views & Subscribers Count



ZMC added 3.5 Mn YouTube subscribers across channels during the quarter on back of new acquisition and catalogue

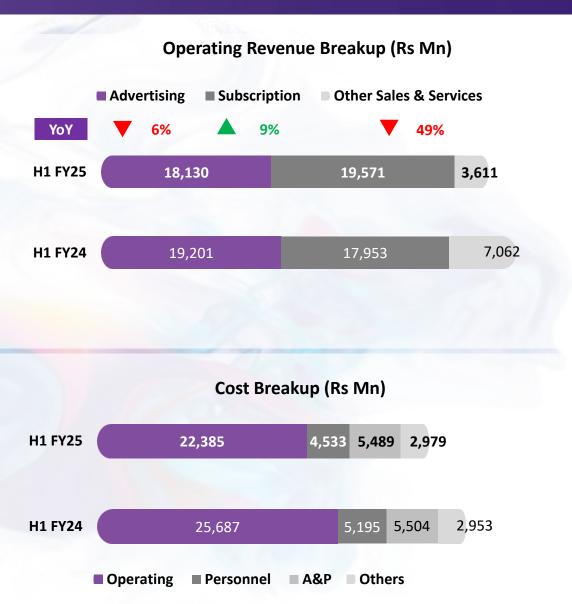
Rights	Hindi	Other	Singles /
Acquired		Languages	Albums
in Q2 FY25	9	18	141

H1 & Q2 FY25 Financial Performance

H1 FY25 EBITDA Margin at 14.3%; YoY Increased by 330 bps, Continued Sharp Focus on Frugality, Optimization and Quality Content Across the Business

F		È	
		7	
	ZE	E	

(INR Million)	H1 FY24	H1 FY25	YoY
Operating Revenue	44,216	41,312	-7%
Expenditure	-39,339	-35,386	-10%
EBITDA	4,877	5,926	22%
EBITDA Margin	11.0%	14.3%	
Other Income	862	527	
Depreciation	-1,557	-1,488	
Finance cost	-468	-138	
Fair value through P&L	38	11	
Exceptional Items/ JV & Associate	-1,902	-175	
Profit Before Tax (PBT) from continuing operations	1,850	4,663	152%
Provision for Tax	-513	-1,311	
Profit after Tax (PAT) from continuing operations	1,337	3,352	151%
Profit from discontinuing operations	-642	-77	
Profit for the period/year	695	3,275	371%



Extraordinary Together

Figures for the previous year/period have been regrouped and/or reclassified wherever considered necessary

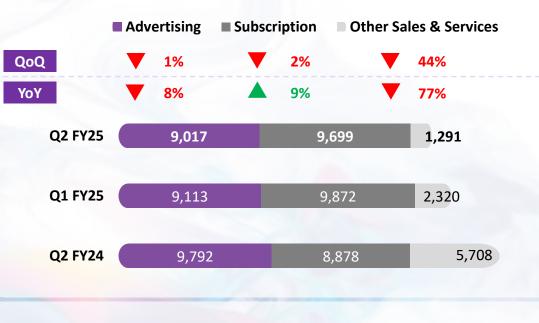
14


Q2 FY25 EBITDA Margin at 16.0%; QoQ Increased nearly by 320 bps; Effective Cost Management Aided the Profitability



(INR Million)	Q2 FY24	Q1 FY25	Q2 FY25	QoQ	YoY
Operating Revenue	24,378	21,305	20,007	-6%	-18%
Expenditure	-21,051	-18,589	-16,797	-10%	-20%
EBITDA	3,327	2,717	3,210	18%	-4%
EBITDA Margin	13.6%	12.8%	16.0%		
Other Income	718	190	337		
Depreciation	-772	-756	-732		
Finance cost	-234	-55	-83		
Fair value through P&L	0	-11	22		
Exceptional Items/ JV & Associate	-1,197	-285	110		
Profit Before Tax (PBT) from continuing operations	1,842	1,799	2,864	59%	55%
Provision for Tax	543	542	769		
Profit after Tax (PAT) from continuing operations	1,299	1,257	2,095	67%	61%
Profit from discontinuing operations	-69	-76	-1		
Profit for the period/year	1,230	1,181	2,094	77%	70%

Operating Revenue Breakup (Rs Mn)





Extraordinary Together

Figures for the previous year/period have been regrouped and/or reclassified wherever considered necessary



Advertising revenues	 Domestic advertising revenue for the quarter declined by 9% YoY, impacted by muted Ad spending environment in Q2. While Ad Spending is picking up with onset of festive season, sustained recovery remains the key.
Subscription revenues	• Continued healthy growth driven by both Linear subscription revenue post NTO 3.0 & ZEE5.
Other Sales & Services revenues	• Other sales and services declined YoY as Q2 FY24 had higher theatrical revenue from Gadar 2 and other syndication.
Operating cost	 Decline in operating cost YoY was driven by lower programming and technology cost. Strong cost discipline across every element of cost structure.
A&P and Other expenses	• Lower A&P and Other expenses led by decline in marketing from higher base of Q2 FY24 due to Gadar 2.
EBITDA	 EBITDA for the quarter came at Rs 3,210 Mn; Q2 FY25 Margin at 16.0%;
International revenue break-up	• Q2 FY25 Advertising revenue : Rs 409 Mn, Subscription revenue : Rs 1,044 Mn, Other Sales & Services : Rs 134 Mn

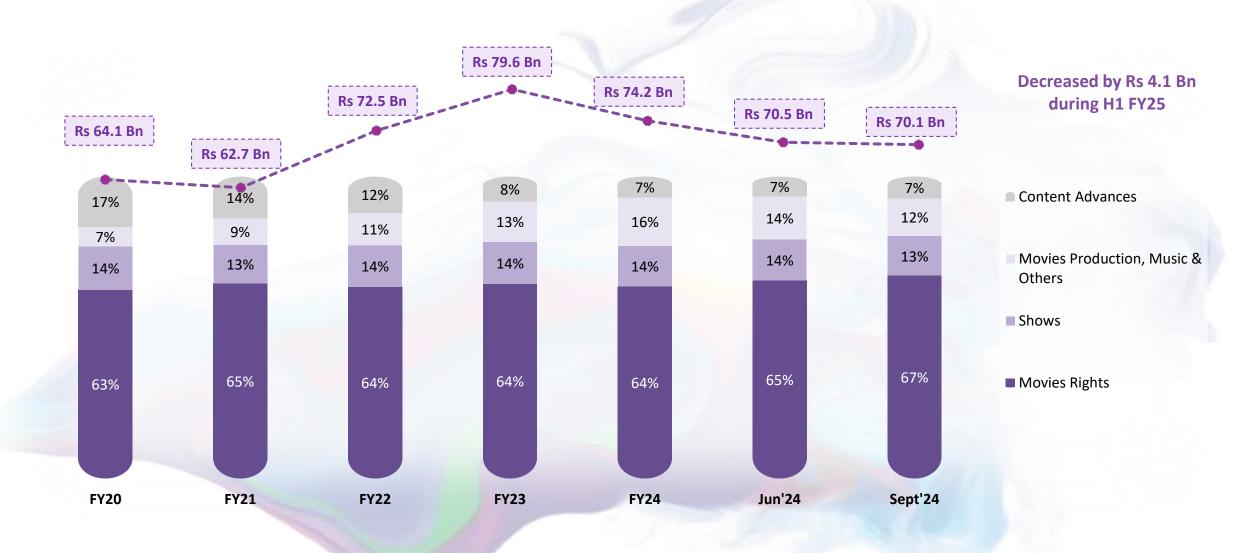


Assets (Rs. Mn)	Mar'24	Sept'24	
Non-Current Assets			
Fixed assets	12,137	10,943	
Investments	391	381	
Other financial assets	603	1,293	
Income tax & Deferred tax assets	9,023	9,313	
Others Non-Current Assets	65	23	
Current Assets			
Inventories	69,129	65,037	
Cash and other investments	11,932	17,815	
Trade receivables	17,016	16,973	
Others financial assets	3,630	4,227	
Other current assets	9,725	9,156	
Non-current assets – HFS/ disposal	846	38	
Total Assets	1,34,497	1,35,199	

Liabilities (Rs. Mn)	Mar'24	Sept'24
Equity Capital	1,08,728	1,12,573
Non-Current Liabilities		
Lease Liab/Other borrowings	1,621	2,575
Provisions	1,671	1,576
Current Liabilities		
Lease Liab/Other borrowings	682	726
Trade Payables	14,356	12,403
Other financial liabilities	2,816	1,732
Other current liabilities	4,421	3,191
Provisions	172	181
Income tax liabilities	12	211
Liabilities associated with assets- HFS/ disposal	18	31
Total Equity & Liabilities	1,34,497	1,35,199

*The cash & treasury investments of the company as of Sept'24 stood at Rs 17,815 Mn, including Mutual Fund of Rs 6,022 Mn, Bank FDs of Rs 8,372 Mn and Cash balance of Rs 3,421 Mn. The closing cash balances as on 30th Sept'24 includes proceeds from first tranche of FCCB issued during the quarter amounting to Rs 2,000 Mn.





Growth Strategy

Refreshing & Sharpening content offerings across linear and digital business

- New Show Launches in Hindi and language markets
- Marketing investments for brand building
- Content experimentation
- Selective new content/ IP
 Acquisition

Investing in high growth segments

• Digital (ZEE5)

- International Business
- Music
- Language Markets

Monetisation of existing IP & Content

Monetization avenues for our rich content library while balancing our longer-term strategic objectives through content syndication

.



THANK YOU



Annexure – B

Sr. No.	Particulars	Mr. Punit Goenka (DIN 00031263)
1)	Reason for change viz. appointment, re- appointment, resignation, removal, death or otherwise;	Based on the recommendation of the Nomination & Remuneration Committee and subject to the approval of the Members of the Company, the Board of Directors of the Company at its meeting held today, <i>inter alia</i> considered and approved the re-appointment of Mr. Punit Goenka as Managing Director & Chief Executive Officer of the Company.
2)	Date of appointment/re- appointment/cessation (as applicable) & term of appointment/re- appointment;	Date of re-appointment – January 1, 2025 Term of re-appointment - for a period of five years with effect from January 1, 2025 to December 31, 2029
3)	Brief profile (in case of appointment)	As the Managing Director and Chief Executive Officer of ZEE Entertainment Enterprises Ltd., Mr. Punit Goenka is successfully spearheading the diversified and profitable entertainment company comprising of Broadcast – as India's No. 2 Entertainment Network with a significant global footprint, Digital – with ZEE5 as one of the leading digital entertainment destinations across the globe, Movies – with Zee Studios as one of the leading pan-India film studios and Music – with Zee Music Company as India's No. 2 music label. His vast experience of over 25 years in the Industry, makes him one of the most powerful figures in Asia and proficient business leaders of India Inc. He has been at the forefront of identifying opportunities and steering the Company's expansion across 190+ countries globally, achieving a reach of over 1.3 billion viewers. This has enabled the Company to maintain a strong foothold in the Media & Entertainment ecosystem. With immense expertise in content, he has strengthened the Company's content creation capabilities to create compelling stories and characters across languages, that resonate with viewers over the last 32 years. A dynamic leader with a consistent focus on delivering value to all stakeholders, Mr. Goenka's focus has been on enhancing the Company's performance and achieving its targeted goals, by creating quality entertainment content and bringing about a positive change in the society.



With a firm focus on the future, he has played a pivotal role in building ZEE as a future-ready organization with agility, speed and effectiveness as the core pillars. He has taken several pioneering and profitable business decisions including the Company's expansion into language markets and newer businesses including movies and music, truly building ZEE as a multi-dimensional customer-centric Company. Under Mr. Goenka's able leadership, the Company has earned several accolades including the 'Excellence in Reward & Recognition Strategy' award at the ET Human Capital Awards; 'Broadcaster of the Year' At the Abby One Show Awards, with a total of 9 medals; the 'Best Treasury Transformation' award at the Treasury Management International (TMI) awards for transforming its treasury function into a digital and sustainable model, and 'Best Use of Gamification/Mobile/ Video learning technology' at the Human Excellence Awards amongst others. The Company has also consistently been ranked as amongst the Best Companies to Work For in the Media & Entertainment industry by Great Place to Work. Amongst the many achievements to his name, Mr. Goenka has been listed among the top 100 CEOs of India, in a study published by Business Today. He was conferred the 'Outstanding Contribution to Media' award at the Managing India Awards hosted by AIMA & bagged the prestigious IAA Leadership Award under the category of 'Game-Changer of the Year'. He has also been awarded the esteemed Medaille d'Honneur Award at MIPTV. As a responsible industry stakeholder, Mr. Goenka plays an active role in shaping the future of the entertainment landscape, in diverse capacities. Presently, he serves as a Board of Director for the Indian Broadcasting & Digital Foundation (IBDF). In the past, he has served as the Chairman of Broadcast Audience Research Council (BARC) India, being a key part of its founding team; Chairman of IBDF and leading key conversations with policy makers; President of the International Advertising and Association's (IAA) India Chapter, addressing key industry-level interests and launching several intellectual properties catering to the advertising and marketing fraternity.



Extraordinary Together

In a bid to further enhance the performance and profitability of the Company, Mr. Goenka has implemented a Strategic Growth Plan that centres around Frugality, Optimization and a sharp Focus on Quality Content. This is to ensure that the performance of the Company is enhanced by several notches, and it achieves the targeted growth aspirations by FY26.
 The key steps taken by Mr. Goenka include: With an aim to double up the productivity and enhance the performance of the Company, Mr. Goenka has taken concerted efforts to streamline certain key business verticals, to achieve a lateral and cost-effective model. He has streamlined the organization into 4 key business segments - Broadcast, Digital, Movies and Music; assuming direct charge of critical business verticals including the Revenue vertical and the Domestic
 Broadcast Business of the Company. A lateral team structure has been created, wherein Mr. Goenka proposed the elevation of certain team members across businesses, to provide them higher level of responsibilities, leading to cross-functional collaboration, quick decision making and higher productivity levels.
• The lateral structure focuses on enhancing the performance and profitability levels across the Company, with speed and agility at the forefront, in order to nurture collaboration and leverage synergies amongst the core business segments.
• Under his leadership, the overall content creation process has been streamlined to ensure that the creative quotient of the Company is targeted and utilised for select but absolutely top-class quality content output.
• Mr. Goenka's strategic approach involves optimization of resource utilization for improved efficiencies, in order to enable long-term growth, and he is taking key action-oriented steps towards the same. The results of several of the steps implemented, are visible in the Company's recent Earnings Announcements.
As a responsible corporate citizen, Mr. Goenka continues to lay a strong emphasis on driving positive societal progress through the Company's on-screen and on-ground efforts to build a sustainable tomorrow. Under his guidance, the Company has undertaken several projects in the realm of
Women Empowerment, Preservation of our Heritage, Integrated Rural Development, Improving Public Health and Disaster Relief and Recovery. He has also guided the



Extraordinary Together

		practices within the Company, anchored on the core ESG pillars to reduce the environmental footprint, enhance the contribution across communities, and strengthen the
		governance practices through ongoing collaborations with stakeholders.
4)	Disclosure of	Mr. Punit Goenka is not related with any other existing
/	relationships between	5 0
	directors (in case of	1 5
	appointment of a	
	director).	
	Disclosure pur	suant to circulars issued by stock exchanges
	Circular No.	Mr. Punit Goenka is not debarred from holding the office of
BSE		
201	/COMP/14/2018-19	Director by virtue of any SEBI Order or any other authority.
LIST	/COMP/14/2018-19 d June 20, 2018 and NSE	Director by virtue of any SEBI Order or any other authority.
LIST dated		Director by virtue of any SEBI Order or any other authority.
LIST dated Circu	d June 20, 2018 and NSE	Director by virtue of any SEBI Order or any other authority.



<u>Annexure – C</u>

NOTICE OF RECORD DATE

(pursuant to Regulation 42 of SEBI Listing Regulations)

NAME OF THE COMPANY: ZEE ENTERTAINMENT ENTERPRISES LIMITED

Symbol	Type of Security	Record date	Purpose
505537 (BSE) ZEEL EQ(NSE)	Equity Shares of Re 1/- each fully paid up	Friday November 8, 2024	Payment of Equity dividend, if declared, for Financial Year 2023-24

Kindly take the above on record.

Thanking You,

Yours faithfully, For **Zee Entertainment Enterprises Limited**

Ashish Agarwal Company Secretary FCS6669